UNIT	COOLING TOWER		
MODEL #	AT 19-3I12	SCALE NTS	

EVAPCO, INC. Evapeo

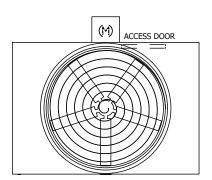
DWG. #	T3091236-DRD-ST	REV.
SERIAL #		DATE 6/18/2025

NOTES:

- 1. (M)- FAN MOTOR LOCATION
- 2. HÉAVIEST SECTION IS UPPER SECTION
- 3. MPT DENOTES MALE PIPE THREAD FPT DENOTES FEMALE PIPE THREAD BFW DENOTES BEVELED FOR WELDING GVD DENOTES GROOVED FLG DENOTES FLANGE
- 4. +UNIT WEIGHT DOES NOT INCLUDE ACCESSORIES (SEE ACCESSORY DRAWINGS)
- 5. 3/4" [19MM] DIA. MOUNTING HOLES. REFER TO RECOMENDED STEEL SUPPORT DRAWING.
- 6. DIMENSIONS LISTED AS FOLLOWS: ENGLISH FT-IN

[METRIC] [mm]

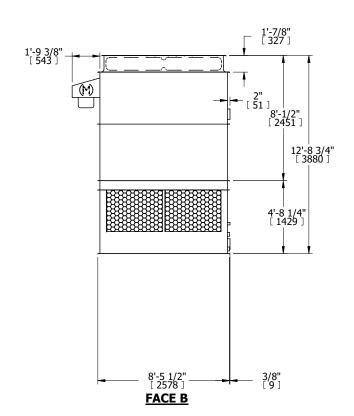
FACE B
PLAN VIEW

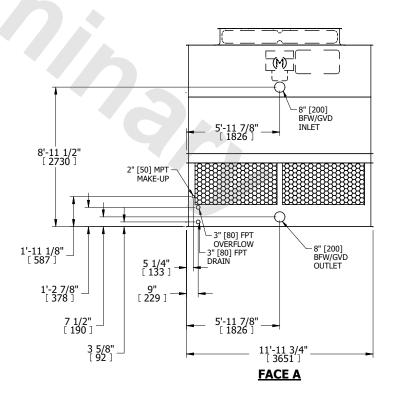


FACE C

FACE D

FACE A





SHIPPING WEIGHT 5580 lbs+ [2535] kg+ OPERATING WEIGHT 9440 lbs+ [4285] kg+ HEAVIEST SECTION WEIGHT 3820 lbs+ [1735] kg+ NO. OF SHIPPING SECTIONS 2 DRAWN BY: JLG