UNIT CLOSED CIRCUIT COOLER		COOLER
MODEL #	LSWE 10-3O12	SCALE NTS



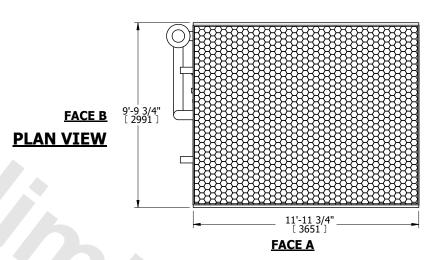
DWG. # WLETM1206-DRD-ST REV. SERIAL # DATE 6/26/2025

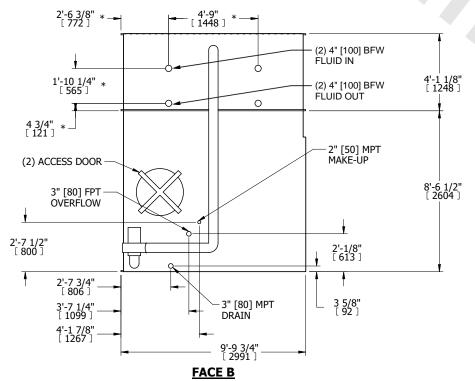
FACE D

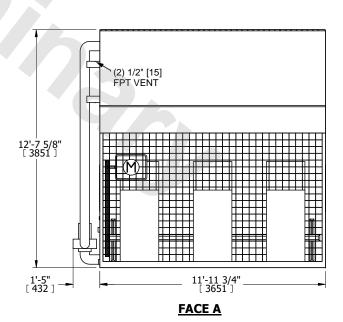
NOTES:

- 1. (M)- FAN MOTOR LOCATION
- 2. HÉAVIEST SECTION IS COIL SECTION
- 3. MPT DENOTES MALE PIPE THREAD FPT DENOTES FEMALE PIPE THREAD BFW DENOTES BEVELED FOR WELDING GVD DENOTES GROOVED FLG DENOTES FLANGE PE DENOTES PLAIN END
- 4. +UNIT WEIGHT DOES NOT INCLUDE
- ACCESSORIES (SEE ACCESSORY DRAWINGS) 5. 3/4" [19mm] DIA. MOUNTING HOLES. REFER TO
- RECOMMENDED STEEL SUPPORT DRAWING
 6. DIMENSIONS LISTED AS FOLLOWS: ENGLISH FT IN
- [METRIC] [mm]
 7. * APPROXIMATE DIMENSIONS DO NOT
 USE FOR PRE-FABRICATION OF CONNECTING PIPING
- 8. MAKE-UP WATER PRESSURE 20 psi [137 kPa] MIN, 50 psi [344 kPa] MAX

FACE C







SHIPPING 12940 lbs+ [5870] kg+ WEIGHT

OPERATING WEIGHT

19410 lbs+ [8805] kg+

HEAVIEST SECTION WEIGHT

7880 lbs+ [3575] kg+

NO. OF SHIPPING SECTIONS

DRAWN BY: