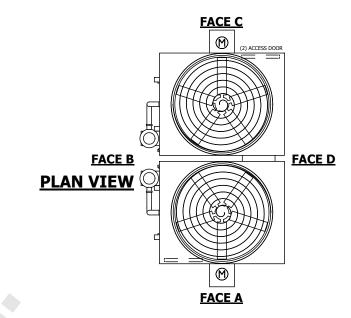
UNIT	CONDENSER	
MODEL #	ATC-501E	SCALE NTS

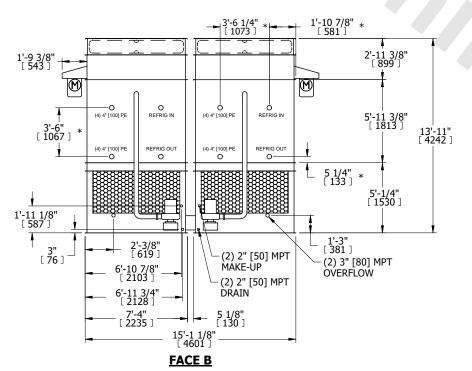
EVAPCO, INC. evapeo

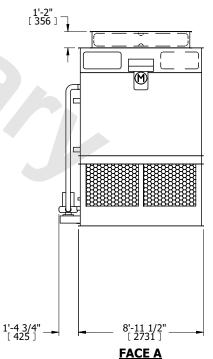
DWG. # CW4C140912-DRA-ST REV. 
SERIAL # DATE 9/10/2025

## NOTES:

- 1. (M)- FAN MOTOR LOCATION
- 2. HEAVIEST SECTION IS FAN/CASING SECTION
- 3. MPT DENOTES MALE PIPE THREAD
  FPT DENOTES FEMALE PIPE THREAD
  BFW DENOTES BEVELED FOR WELDING
  GVD DENOTES GROOVED
  FLG DENOTES FLANGE
  PE DENOTES PLAIN END
- 4. +UNIT WEIGHT DOES NOT INCLUDE ACCESSORIES (SEE ACCESSORY DRAWINGS)
- 5. MAKE-UP WATER PRESSURE 20 psi MIN [137 kPa], 50 psi MAX [344 kPa]
- 6. \*-APPROXIMATE DIMENSIONS DO NOT USE FOR PRE-FABRICATION OF CONNECTING PIPING
- 7. 3/4" [19mm] DIA. MOUNTING HOLES. REFER TO RECOMMENDED STEEL SUPPORT DRAWING.
- 8. DIMENSIONS LISTED AS FOLLOWS: ENGLISH FT-IN METRIC [mm]







SHIPPING WEIGHT

29580 lbs+ [13420] kg+

OPERATING WEIGHT

31400 lbs+ [14245] kg+

HEAVIEST SECTION WEIGHT

11740 lbs+ [5330] kg+

NO. OF SHIPPING SECTIONS

DRAWN BY:

TAM