UNIT	COOLING TOWER	
MODEL #	AT 19-4J9	SCALE NTS

EVAPCO, INC. Evapco

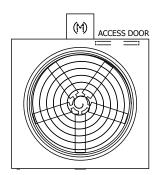
DWG. # T3090948-DRD-ST REV. SERIAL # DATE 9/10/2025

NOTES:

- 1. (M)- FAN MOTOR LOCATION
- 2. HÉAVIEST SECTION IS UPPER SECTION
- 3. MPT DENOTES MALE PIPE THREAD FPT DENOTES FEMALE PIPE THREAD BFW DENOTES BEVELED FOR WELDING GVD DENOTES GROOVED FLG DENOTES FLANGE
- 4. +UNIT WEIGHT DOES NOT INCLUDE ACCESSORIES (SEE ACCESSORY DRAWINGS)
- 5. MAKE-UP WATER PRESSURE 20 psi MIN [137 kPa], 50 psi MAX [344 kPa]
- 3/4" [19MM] DIA. MÖUNTING HOLES. REFER TO RECOMENDED STEEL SUPPORT DRAWING.
- 7. DIMENSIONS LISTED AS FOLLOWS: ENGLISH FT-IN [METRIC] [mm]

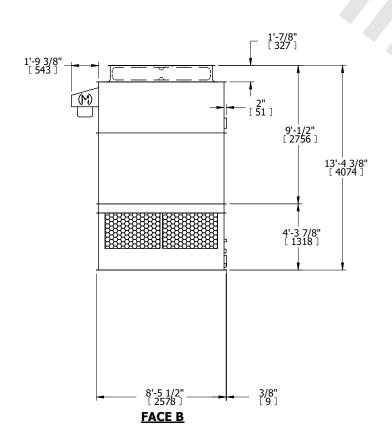
FACE C

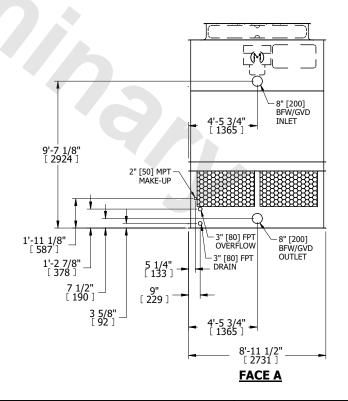




FACE D

FACE A





SHIPPING WEIGHT 4830 lbs+ [2195] kg+ OPERATING WEIGHT

7670 lbs+ [3480] kg+

HEAVIEST SECTION WEIGHT

3390 lbs+ [1540] kg+

NO. OF SHIPPING SECTIONS

DRAWN BY: JLG