UNIT	COOLING TO	WER
MODEL #	AT 19-3J12	SCALE NTS

EVAPCO, INC. Evapeo

DWG. # T3091236-DRD-ST REV. SERIAL # DATE 9/12/2025

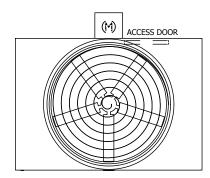
NOTES:

- 1. (M)- FAN MOTOR LOCATION
- 2. HÉAVIEST SECTION IS UPPER SECTION
- 3. MPT DENOTES MALE PIPE THREAD FPT DENOTES FEMALE PIPE THREAD BFW DENOTES BEVELED FOR WELDING GVD DENOTES GROOVED FLG DENOTES FLANGE
- 4. +UNIT WEIGHT DOES NOT INCLUDE ACCESSORIES (SEE ACCESSORY DRAWINGS)
- 5. 3/4" [19MM] DIA. MOUNTING HOLES. REFER TO RECOMENDED STEEL SUPPORT DRAWING.
- 6. DIMENSIONS LISTED AS FOLLOWS:

ENGLISH FT-IN [METRIC] [mm]

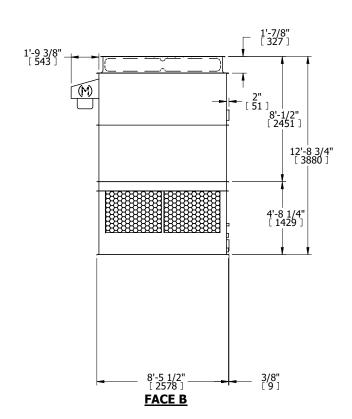


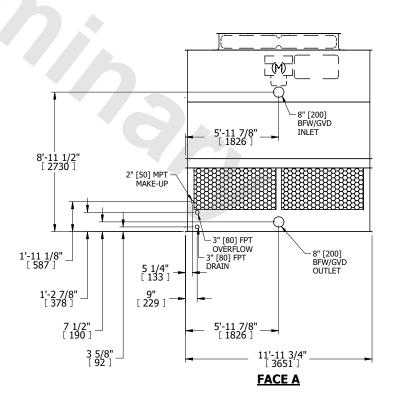
FACE B



FACE D

FACE A





SHIPPING WEIGHT 5660 lbs+ [2570] kg+ OPERATING WEIGHT 9520 lbs+ [4320] kg+ HEAVIEST SECTION WEIGHT 3900 lbs+ [1770] kg+ NO. OF SHIPPING SECTIONS 2 DRAWN BY: JLG