INIT COOLING TOWER		
MODEL #	AT 29-3K28	SCALE NTS

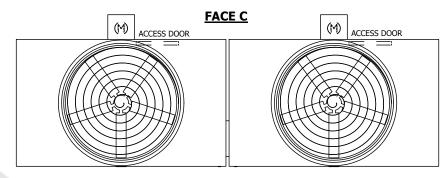
EVAPCO, INC. Evapeo

DWG. # T3092836-DRD-ST REV. SERIAL # DATE 8/29/2025

NOTES:

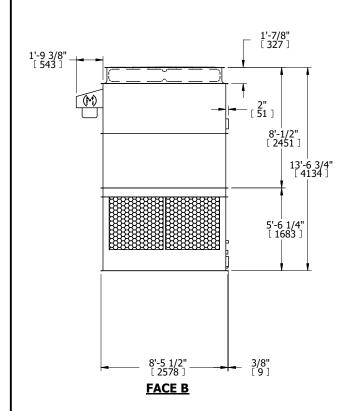
- 1. (M)- FAN MOTOR LOCATION
- 2. HÉAVIEST SECTION IS UPPER SECTION
- 3. MPT DENOTES MALE PIPE THREAD FPT DENOTES FEMALE PIPE THREAD BFW DENOTES BEVELED FOR WELDING GVD DENOTES GROOVED FLG DENOTES FLANGE
- 4. +UNIT WEIGHT DOES NOT INCLUDE ACCESSORIES (SEE ACCESSORY DRAWINGS)
- 5. MAKE-UP WATER PRESSURE 20 psi MIN [137 kPa], 50 psi MAX [344 kPa]
- 6. 3/4" [19MM] DIA. MOUNTING HOLES. REFER TO RECOMENDED STEEL SUPPORT DRAWING.
- 7. DIMENSIONS LISTED AS FOLLOWS: ENGLISH FT-IN [METRIC] [mm]

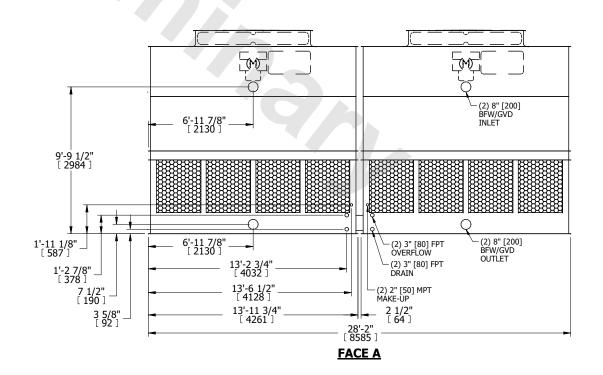
FACE B
PLAN VIEW



FACE D

FACE A





SHIPPING WEIGHT 12760 lbs+ [5790] kg+ OPERATING WEIGHT 21780 lbs+ [9880] kg+ HEAVIEST SECTION WEIGHT 4240 lbs+ [1925] kg+ NO. OF SHIPPING SECTIONS 4 DRAWN BY: JLG