UNIT	COOLING TOWER		
MODEL #	AT 110-4M18	SCALE NTS	

EVAPCO, INC. Evapco

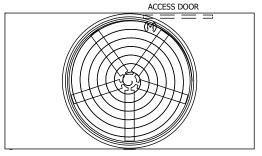
WG. #	T3TM1848-DRD-ST	REV	
ERIAL #		DATE 8/5/20	25

NOTES:

- 1. (M)- FAN MOTOR LOCATION
- 2. HEAVIEST SECTION IS UPPER SECTION
- 3. MPT DENOTES MALE PIPE THREAD FPT DENOTES FEMALE PIPE THREAD BFW DENOTES BEVELED FOR WELDING GVD DENOTES GROOVED FLG DENOTES FLANGE
- 4. +UNIT WEIGHT DOES NOT INCLUDE ACCESSORIES (SEE ACCESSORY DRAWINGS)
- 5. MAKE-UP WATER PRESSURE 20 psi MIN [137 kPa], 50 psi MAX [344 kPa]
- 6. 3/4" [19MM] DIA. MOUNTING HOLES. REFER TO RECOMMENDED STEEL SUPPORT DRAWING
- 7. DIMENSIONS LISTED AS FOLLOWS: ENGLISH FT-IN [METRIC] [mm]

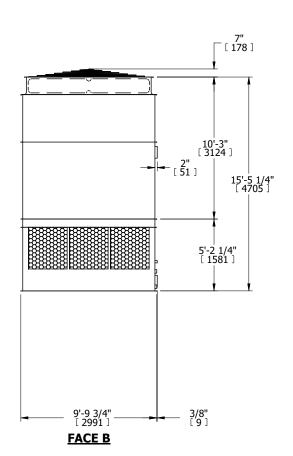


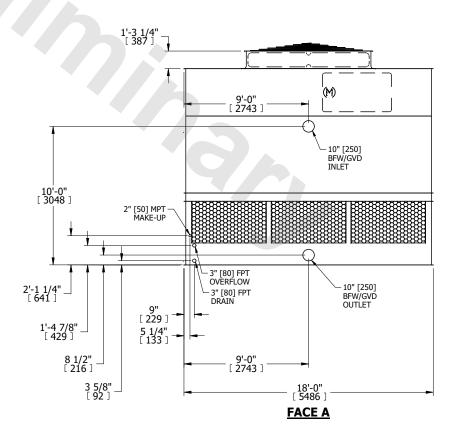
FACE B
PLAN VIEW



FACE D

FACE A





OPERATING WEIGHT

ПNG 18380 lbs+ [8340] kg+ HT HEAVIEST SECTION WEIGHT

7230 lbs+ [3280] kg+

NO. OF SHIPPING SECTIONS

DRAWN BY: KDS