UNIT COOLING TOWER		VER
MODEL #	AT 220-3N18	SCALE NTS

EVAPCO, INC. Evapeo

DWG. # T36M1836-DRF-ST REV. SERIAL # DATE 8/15/2025

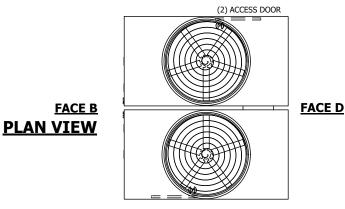
## NOTES:

- 1. (M)- FAN MOTOR LOCATION
- 2. HÉAVIEST SECTION IS UPPER SECTION
- 3. MPT DENOTES MALE PIPE THREAD FPT DENOTES FEMALE PIPE THREAD BFW DENOTES BEVELED FOR WELDING GVD DENOTES GROOVED FLG DENOTES FLANGE
- 4. +UNIT WEIGHT DOES NOT INCLUDE
- ACCESSORIES (SEE ACCESSORY DRAWINGS)
- 5. MAKE-UP WATER PRESSURE

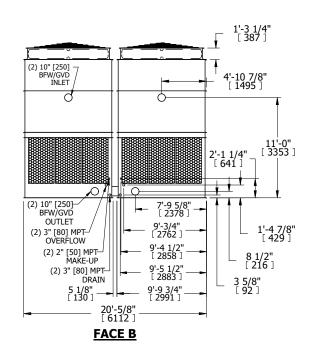
[METRIC] [mm]

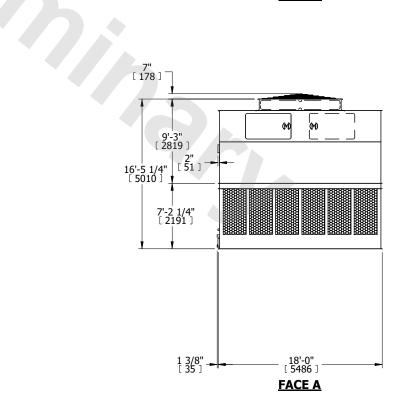
- 20 psi MIN [137 kPa], 50 psi MAX [344 kPa]
- 6. 3/4" [19MM] DIA. MOUNTING HOLES. REFER TO RECOMENDED STEEL SUPPORT DRAWING.
- 7. DIMENSIONS LISTED AS FOLLOWS: ENGLISH FT-IN





FACE A





SHIPPING WEIGHT 21520 lbs+ [9765] kg+ OPERATING WEIGHT 36720 lbs+ [16660] kg+ HEAVIEST SECTION WEIGHT 6850 lbs+ [3110] kg+ NO. OF SHIPPING SECTIONS 4 DRAWN BY:
WEIGHT WEIGHT WEIGHT