UNIT	COOLING TO	ING TOWER	
MODEL #	AT 228-4R24	SCALE NTS	

EVAPCO, INC. Evapeo

HEAVIEST SECTION

WEIGHT

DWG. # T4282448-DRA-ST REV. SERIAL # DATE 8/21/2025

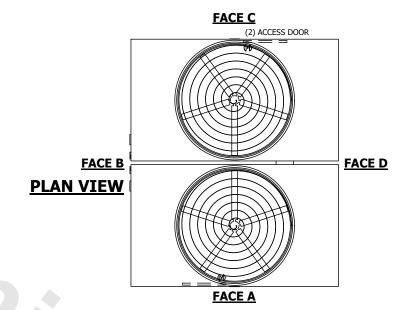
DRAWN BY: MER

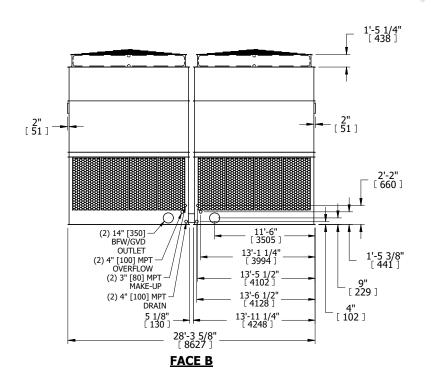
## NOTES:

**SHIPPING** 

WEIGHT

- 1. (M)- FAN MOTOR LOCATION
- 2. HÉAVIEST SECTION IS UPPER SECTION
- 3. MPT DENOTES MALE PIPE THREAD FPT DENOTES FEMALE PIPE THREAD BFW DENOTES BEVELED FOR WELDING GVD DENOTES GROOVED FLG DENOTES FLANGE PE DENOTES PLAIN END
- 4. +UNIT WEIGHT DOES NOT INCLUDE ACCESSORIES (SEE ACCESSORY DRAWINGS)
- 5. MAKE-UP WATER PRESSURE 20 psi MIN [137 kPa], 50 psi MAX [344 kPa]
- 3/4" [19MM] DIA. MOUNTING HOLES.
  REFER TO RECOMMENDED STEEL SUPPORT DRAWING
- 7. DIMENSIONS LISTED AS FOLLOWS: ENGLISH FT-IN [METRIC] [mm]



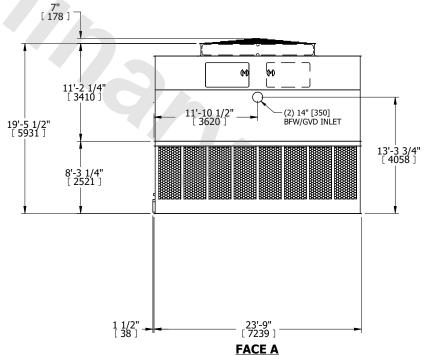


**OPERATING** 

WEIGHT

71960 lbs+ [32645] kg+

39320 lbs+ [17840] kg+



14100 lbs+ [6400] kg+

NO. OF SHIPPING SECTIONS