| UNIT | COOLING TOWER | |
|---------|---------------|-----------|
| MODEL # | AT 210-3J36 | SCALE NTS |

EVAPCO, INC. Evapeo

DWG. # T3TM2C36-DRD-ST REV. SERIAL # DATE 8/31/2025

NOTES:

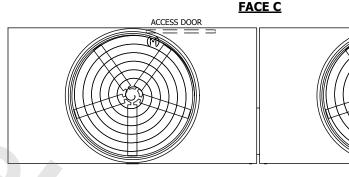
SHIPPING

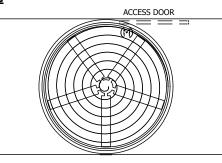
WEIGHT

- 1. (M)- FAN MOTOR LOCATION
- 2. HEAVIEST SECTION IS UPPER SECTION
- 3. MPT DENOTES MALE PIPE THREAD FPT DENOTES FEMALE PIPE THREAD BFW DENOTES BEVELED FOR WELDING GVD DENOTES GROOVED FLG DENOTES FLANGE
- 4. +UNIT WEIGHT DOES NOT INCLUDE ACCESSORIES (SEE ACCESSORY DRAWINGS)
- 5. MAKE-UP WATER PRESSURE 20 psi MIN [137 kPa], 50 psi MAX [344 kPa]
- 6. 3/4" [19MM] DIA. MOUNTING HOLES. REFER TO RECOMENDED STEEL SUPPORT DRAWING.
- 7. DIMENSIONS LISTED AS FOLLOWS: ENGLISH FT-IN

[METRIC] [mm]

FACE B PLAN VIEW



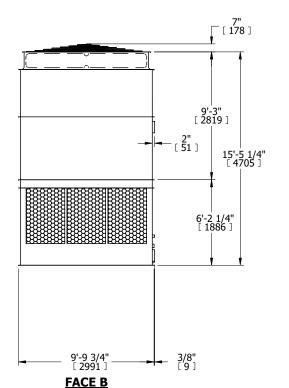


NO. OF SHIPPING SECTIONS

FACE D

DRAWN BY: JLG

FACE A

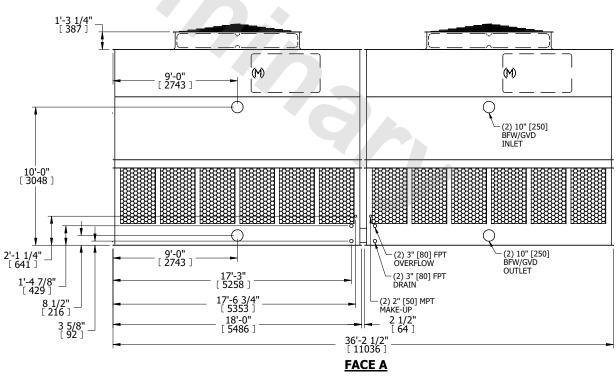


19960 lbs+ [9055] kg+

OPERATING

WEIGHT

35160 lbs+ [15950] kg+



6400 lbs+ [2905] kg+

HEAVIEST SECTION

WEIGHT