UNIT	COOLING TOWER	
MODEL #	AT 312-3K54	SCALE NTS

EVAPCO, INC. Evapeo

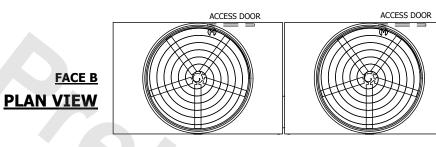
DWG. # T3125436-DRD-ST REV. SERIAL # DATE 9/5/2025

ACCESS DOOR

## NOTES:

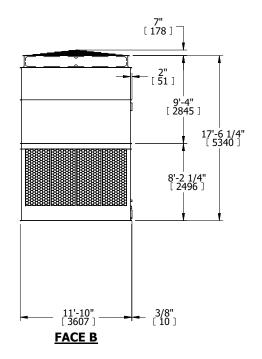
- 1. (M)- FAN MOTOR LOCATION
- 2. HEAVIEST SECTION IS UPPER SECTION
- 3. MPT DENOTES MALE PIPE THREAD FPT DENOTES FEMALE PIPE THREAD BFW DENOTES BEVELED FOR WELDING GVD DENOTES GROOVED FLG DENOTES FLANGE
- 4. +UNIT WEIGHT DOES NOT INCLUDE ACCESSORIES (SEE ACCESSORY DRAWINGS)
- 5. MAKE-UP WATER PRESSURE 20 psi MIN [137 kPa], 50 psi MAX [344 kPa]
- 6. 3/4" [19MM] DIA. MOUNTING HOLES.
  REFER TO RECOMMENDED STEEL SUPPORT
  DRAWING
- 7. DIMENSIONS LISTED AS FOLLOWS: ENGLISH FT-IN [METRIC] [mm]

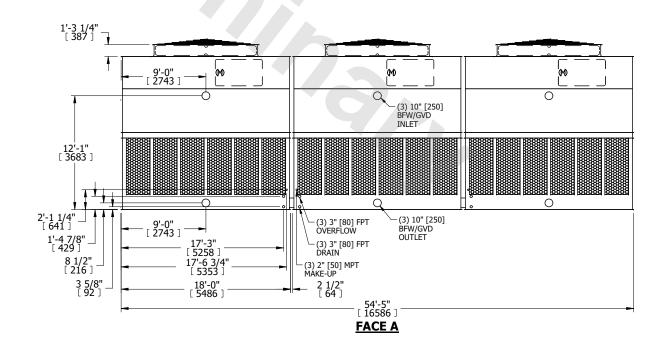
## **FACE C**



FACE D

**FACE A** 





SHIPPING WEIGHT 35160 lbs+ [15950] kg+ OPERATING WEIGHT 62970 lbs+ [28565] kg+ HEAVIEST SECTION WEIGHT 7540 lbs+ [3425] kg+ NO. OF SHIPPING SECTIONS 6 DRAWN BY: KDS