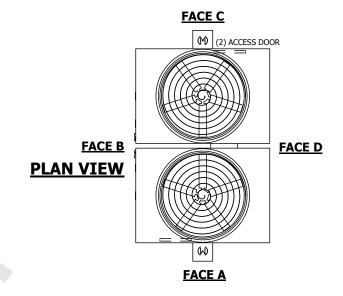
UNIT	NIT COOLING TOWER							
MODEL #	AT 217-2J12	SCALE NTS						

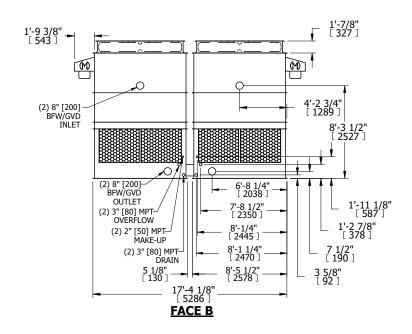
EVAPCO, INC. Evapeo

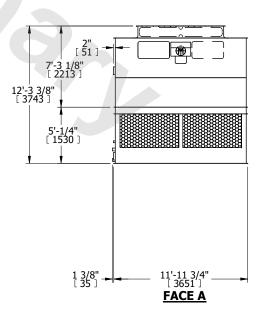
DWG. # T3171224-DRG-ST REV. SERIAL # DATE 7/17/2025

NOTES:

- 1. (M)- FAN MOTOR LOCATION
- 2. HEAVIEST SECTION IS UPPER SECTION
- 3. MPT DENOTES MALE PIPE THREAD FPT DENOTES FEMALE PIPE THREAD BFW DENOTES BEVELED FOR WELDING GVD DENOTES GROOVED FLG DENOTES FLANGE
- 4. +UNIT WEIGHT DOES NOT INCLUDE ACCESSORIES (SEE ACCESSORY DRAWINGS)
- 5. MAKE-UP WATER PRESSURE 20 psi MIN [137 kPa], 50 psi MAX [344 kPa] 6. 3/4" [19MM] DIA. MOUNTING HOLES.
- 6. 3/4" [19MM] DIA. MOUNTING HOLES.
 REFER TO RECOMMENDED STEEL SUPPORT
 DRAWING
- 7. DIMENSIONS LISTED AS FOLLOWS: ENGLISH FT-IN [METRIC] [mm]







SHIPPING	10780 lbs+ [4890] kg+	OPERATING	18500 lbs+ [8395] ka+	HEAVIEST SECTION	EST SECTION 3540 lbs+ [1610] ka+	NO. OF SHIPPING SECTIONS	4	DRAWN BY: KDS
WEIGHT	10760 IDS+ [4690] Kg+	WEIGHT	10000 ms+ [0090] kg+	WEIGHT	3540 IDS+ [1610] Kg+		4	KDS