UNIT	COOLING TOWER	
MODEL #	AT 112-4L20	SCALE NTS



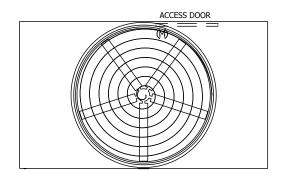
DWG. #	T3122048-DRD-ST	REV
SERIAL #		DATE 8/16/2025

NOTES:

- 1. (M)- FAN MOTOR LOCATION
- 2. HÉAVIEST SECTION IS UPPER SECTION
- 3. MPT DENOTES MALE PIPE THREAD FPT DENOTES FEMALE PIPE THREAD BFW DENOTES BEVELED FOR WELDING GVD DENOTES GROOVED FLG DENOTES FLANGE
- 4. +UNIT WEIGHT DOES NOT INCLUDE ACCESSORIES (SEE ACCESSORY DRAWINGS)
- 5. MAKE-UP WATER PRESSURE 20 psi MIN [137 kPa], 50 psi MAX [344 kPa]
- 6. 3/4" [19MM] DIA. MOUNTING HOLES. REFER TO RECOMMENDED STEEL SUPPORT DRAWING
- 7. DIMENSIONS LISTED AS FOLLOWS: ENGLISH FT-IN [METRIC] [mm]

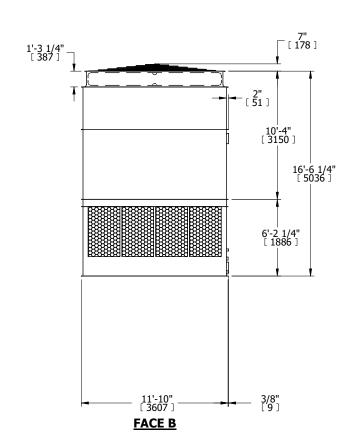
FACE C

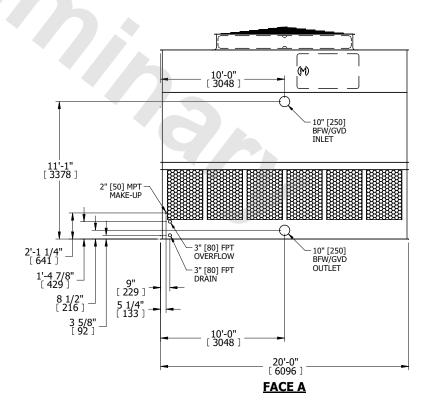




FACE D

FACE A





SHIPPING WEIGHT 13000 lbs+ [5900] kg+ OPERATING WEIGHT 23400 lbs+ [10615] kg+ HEAVIEST SECTION WEIGHT 8890 lbs+ [4035] kg+ NO. OF SHIPPING SECTIONS 2 DRAWN BY: KDS