UNIT	COOLING TOWER	
MODEL #	AT 112-3L20	SCALE NTS

EVAPCO, INC. Evapco



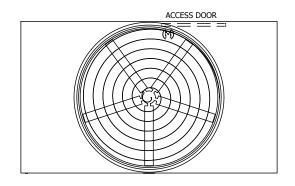
DWG. # REV. T3122036-DRD-ST DATE 8/14/2025 SERIAL #

## NOTES:

- 1. (M)- FAN MOTOR LOCATION
- 2. HEAVIEST SECTION IS UPPER SECTION
- 3. MPT DENOTES MALE PIPE THREAD FPT DENOTES FEMALE PIPE THREAD BFW DENOTES BEVELED FOR WELDING **GVD DENOTES GROOVED** FLG DENOTES FLANGE
- 4. +UNIT WEIGHT DOES NOT INCLUDE ACCESSORIES (SEE ACCESSORY DRAWINGS)
- 5. MAKE-UP WATER PRESSURE 20 psi MIN [137 kPa], 50 psi MAX [344 kPa]
- 6. 3/4" [19MM] DIA. MOUNTING HOLES. REFER TO RECOMMENDED STEEL SUPPORT
- 7. DIMENSIONS LISTED AS FOLLOWS: **ENGLISH FT-IN** [METRIC] [mm]

## **FACE C**

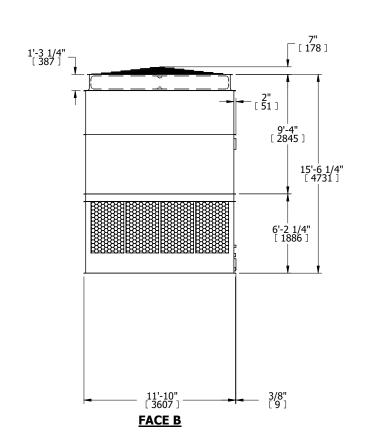
**FACE B PLAN VIEW** 

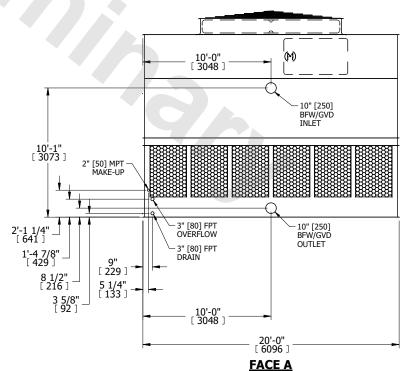


**FACE D** 

DRAWN BY: KDS

**FACE A** 





NO. OF SHIPPING SECTIONS **SHIPPING** OPERATING HEAVIEST SECTION 12100 lbs+ [5490] kg+ 22500 lbs+ [10210] kg+ 7990 lbs+ [3625] kg+ WEIGHT WEIGHT WEIGHT