UNIT	COOLING TOWER	
MODEL #	AT 27-3H36	SCALE NTS

## EVAPCO, INC. evapeo

DWG. # CT4C073636-DRA-ST REV. SERIAL # DATE 8/22/2025

**M** 

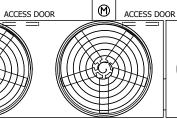
ACCESS DOOR

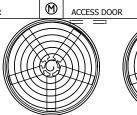
## NOTES:

- 1. (M)- FAN MOTOR LOCATION
- 2. HEAVIEST SECTION IS FAN/CASING SECTION
- 3. MPT DENOTES MALE PIPE THREAD FPT DENOTES FEMALE PIPE THREAD BFW DENOTES BEVELED FOR WELDING GVD DENOTES GROOVED FLG DENOTES FLANGE
- 4. +UNIT WEIGHT DOES NOT INCLUDE ACCESSORIES (SEE ACCESSORY DRAWINGS)
- 5. 3/4" [19MM] DIA. MOUNTING HOLES. REFER TO RECOMMENDED STEEL SUPPORT DRAWING
- 6. DIMENSIONS LISTED AS FOLLOWS: ENGLISH FT-IN [METRIC] [mm]
- 7. MAKE-UP WATER PRESSURE 20 psi MIN [137 kPa], 50 psi MAX [344 kPa]

## **FACE C**

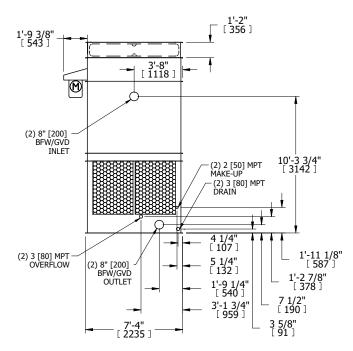


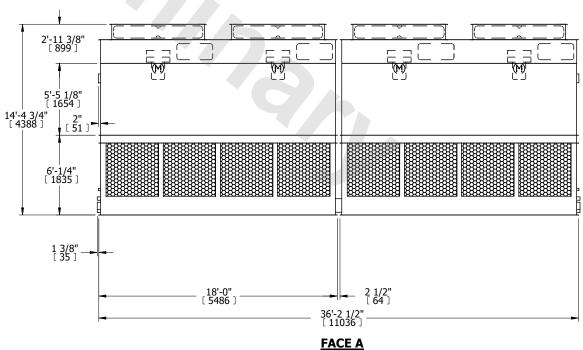






**FACE A** 





**FACE B** 

OPERATING WEIGHT 23800 lbs+ [10800] kg+

HEAVIEST SECTION WEIGHT

5360 lbs+ [2435] kg+

NO. OF SHIPPING SECTIONS

DRAWN BY: MBG