UNIT CLOSED CIRCUIT COOL		COOLER
MODEL #	ATWB 9-4I18	SCALE NTS

EVAPCO, INC. Evapco

DWG. # WB3091808-DRC-ST REV. SERIAL # DATE 8/26/2025

DRAWN BY: SLR

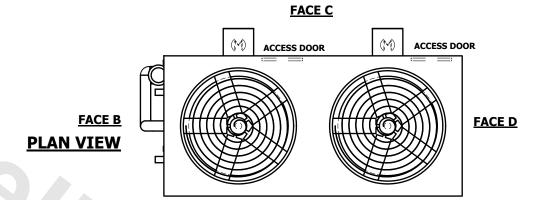
NO. OF SHIPPING SECTIONS

## NOTES:

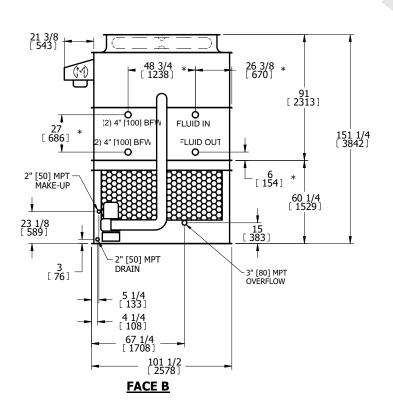
**SHIPPING** 

WEIGHT

- 1. (M)- FAN MOTOR LOCATION
- 2. HEAVIEST SECTION IS UPPER SECTION
- 3. MPT DENOTES MALE PIPE THREAD FPT DENOTES FEMALE PIPE THREAD BFW DENOTES BEVELED FOR WELDING GVD DENOTES GROOVED FLG DENOTES FLANGE PE DENOTES PLAIN END
- 4. +UNIT WEIGHT DOES NOT INCLUDE ACCESSORIES (SEE ACCESSORY DRAWINGS)
- 5. MAKE-UP WATER PRESSURE 20 psi MIN [137 kPa], 50 psi MAX [344 kPa]
- 6. \*-APPROXIMATE DIMENSIONS DO NOT USE FOR PRE-FABRICATION OF CONNECTING PIPING
- 7. 3/4" [19mm] DIA. MOUNTING HOLES. REFER TO RECOMMENDED STEEL SUPPORT DRAWING.
- 8. DIMENSIONS LISTED AS FOLLOWS: ENGLISH FT-IN METRIC [mm]



**FACE A** 

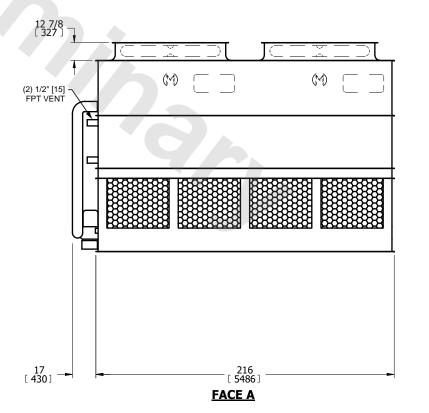


**OPERATING** 

WEIGHT

26640 lbs+ [12085] kg+

17630 lbs+ [8000] kg+



14840 lbs+ [6735] kg+

HEAVIEST SECTION

WEIGHT