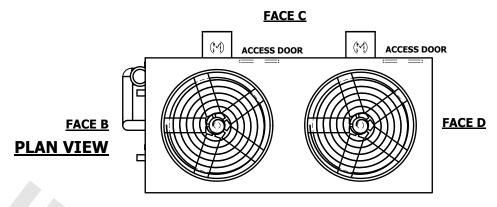
UNIT CLOSED CIRCUIT COOLER		COOLER
MODEL #	ATWB 9-5K18	SCALE NTS

EVAPCO, INC. Evapco

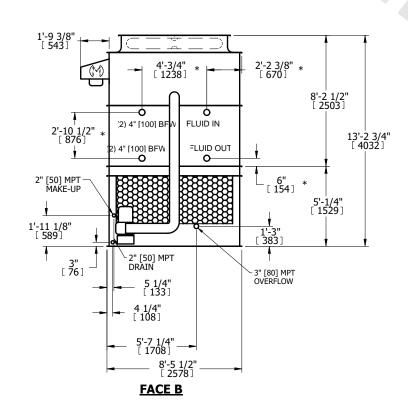
DWG. # WB3091810-DRC-ST REV. SERIAL # DATE 7/3/2025

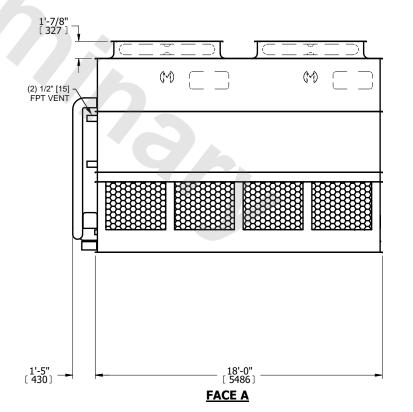
## NOTES:

- 1. (M)- FAN MOTOR LOCATION
- 2. HEAVIEST SECTION IS UPPER SECTION
- 3. MPT DENOTES MALE PIPE THREAD
  FPT DENOTES FEMALE PIPE THREAD
  BFW DENOTES BEVELED FOR WELDING
  GVD DENOTES GROOVED
  FLG DENOTES FLANGE
  PE DENOTES PLAIN END
- 4. +UNIT WEIGHT DOES NOT INCLUDE ACCESSORIES (SEE ACCESSORY DRAWINGS)
- 5. MAKE-UP WATER PRESSURE 20 psi MIN [137 kPa], 50 psi MAX [344 kPa]
- 6. \*-APPROXIMATE DIMENSIONS DO NOT USE FOR PRE-FABRICATION OF CONNECTING PIPING
- 7. 3/4" [19mm] DIA. MOUNTING HOLES. REFER TO RECOMMENDED STEEL SUPPORT DRAWING.
- 8. DIMENSIONS LISTED AS FOLLOWS: ENGLISH FT-IN METRIC [mm]









SHIPPING WEIGHT 20320 lbs+ [9220] kg+ OPERATING WEIGHT 30180 lbs+ [13690] kg+ HEAVIEST SECTION WEIGHT 17530 lbs+ [7955] kg+ NO. OF SHIPPING SECTIONS 2 DRAWN BY: SLR