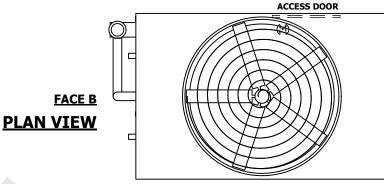
UNIT CLOSED CIRCUIT COOLER		COOLER
MODEL #	ATWB 12-4N18	SCALE NTS

EVAPCO, INC. Evapeo

DWG. # REV. WB3121808-DRC-ST DATE 9/12/2025 SERIAL #

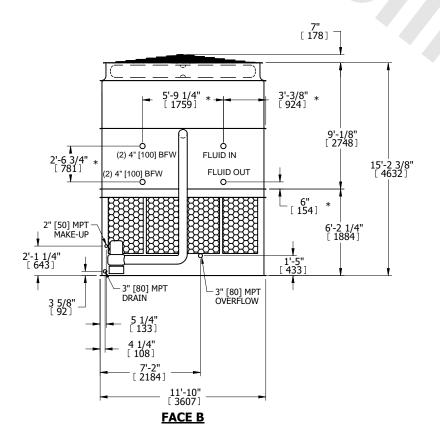
- 1. (M)- FAN MOTOR LOCATION
- 2. HEAVIEST SECTION IS UPPER SECTION
- 3. MPT DENOTES MALE PIPE THREAD FPT DENOTES FEMALE PIPE THREAD BFW DENOTES BEVELED FOR WELDING **GVD DENOTES GROOVED** FLG DENOTES FLANGE PE DENOTES PLAIN END
- 4. +UNIT WEIGHT DOES NOT INCLUDE ACCESSORIES (SEE ACCESSORY DRAWINGS)
- 5. MAKE-UP WATER PRESSURE 20 psi MIN [137 kPa], 50 psi MAX [344 kPa]
- 6. \*-APPROXIMATE DIMENSIONS DO NOT USE FOR PRE-FABRICATION OF CONNECTING
- 7. 3/4" [19mm] DIA. MOUNTING HOLES. REFER TO RECOMMENDED STEEL SUPPORT DRAWING.
- 8. DIMENSIONS LISTED AS FOLLOWS: **ENGLISH FT-IN** METRIC [mm]

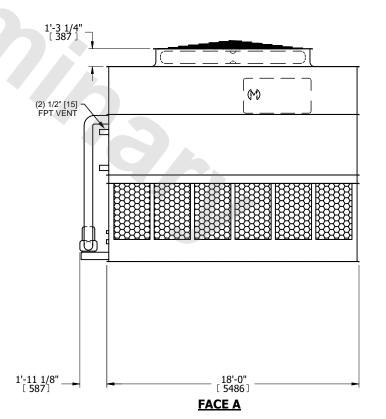




FACE D

**FACE A** 





**SHIPPING** WEIGHT

23930 lbs+ [10855] kg+

OPERATING WEIGHT

38100 lbs+ [17285] kg+

HEAVIEST SECTION WEIGHT

20010 lbs+ [9080] kg+

NO. OF SHIPPING SECTIONS

DRAWN BY: SLR