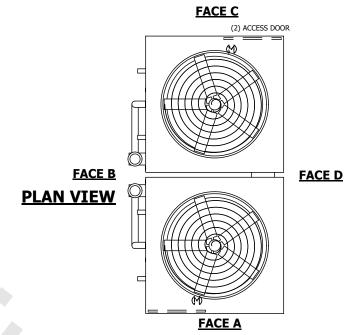
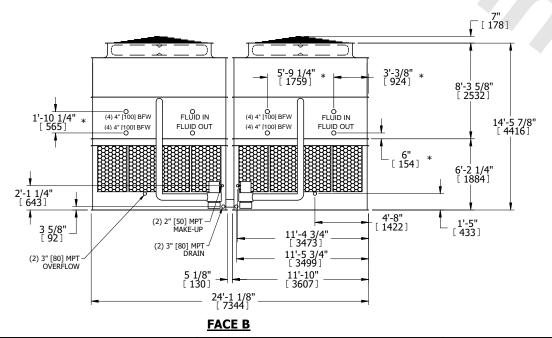
UNIT	CLOSED CIRCUIT (	COOLER
MODEL #	ATWB 24-3K12	SCALE NTS

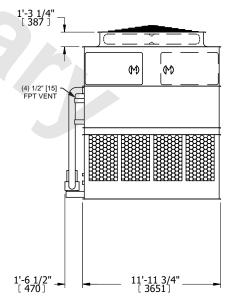


DWG. # REV. WB3241206-DRD-ST DATE 9/15/2025 SERIAL #

- 1. (M)- FAN MOTOR LOCATION
- 2. HEAVIEST SECTION IS UPPER SECTION
- 3. MPT DENOTES MALE PIPE THREAD FPT DENOTES FEMALE PIPE THREAD BFW DENOTES BEVELED FOR WELDING **GVD DENOTES GROOVED** FLG DENOTES FLANGE PE DENOTES PLAIN END
- 4. +UNIT WEIGHT DOES NOT INCLUDE ACCESSORIES (SEE ACCESSORY DRAWINGS)
- 5. MAKE-UP WATER PRESSURE 20 psi MIN [137 kPa], 50 psi MAX [344 kPa]
- 6. \*-APPROXIMATE DIMENSIONS DO NOT USE FOR PRE-FABRICATION OF CONNECTING
- 7. 3/4" [19mm] DIA. MOUNTING HOLES. REFER TO RECOMMENDED STEEL SUPPORT DRAWING.
- 8. DIMENSIONS LISTED AS FOLLOWS: **ENGLISH FT-IN** METRIC [mm]







**FACE A** 

NO. OF SHIPPING SECTIONS

DRAWN BY: SLR

**SHIPPING** 28620 lbs+ [12985] kg+ WEIGHT

**OPERATING** WEIGHT

45860 lbs+ [20805] kg+

HEAVIEST SECTION WEIGHT

11600 lbs+ [5265] kg+