UNIT	CLOSED CIRCUIT COOLER	
MODEL #	ATWB 10-5J18	SCALE NTS

EVAPCO, INC. Evapeo

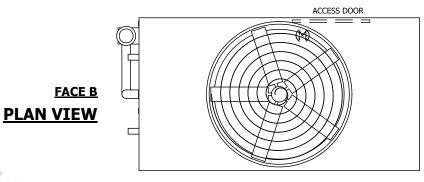
DWG. # WB3TM1810-DRC-ST REV. SERIAL # DATE 7/4/2025

## NOTES:

- 1. (M)- FAN MOTOR LOCATION
- 2. HEAVIEST SECTION IS UPPER SECTION
- 3. MPT DENOTES MALE PIPE THREAD FPT DENOTES FEMALE PIPE THREAD BFW DENOTES BEVELED FOR WELDING GVD DENOTES GROOVED FLG DENOTES FLANGE PE DENOTES PLAIN END
- 4. +UNIT WEIGHT DOES NOT INCLUDE ACCESSORIES (SEE ACCESSORY DRAWINGS)
- 5. MAKE-UP WATER PRESSURE 20 psi MIN [137 kPa], 50 psi MAX [344 kPa]
- 6. \*-APPROXIMATE DIMENSIONS DO NOT USE FOR PRE-FABRICATION OF CONNECTING PIPING
- 7. 3/4" [19mm] DIA. MOUNTING HOLES. REFER TO RECOMMENDED STEEL SUPPORT DRAWING.
- 8. DIMENSIONS LISTED AS FOLLOWS:

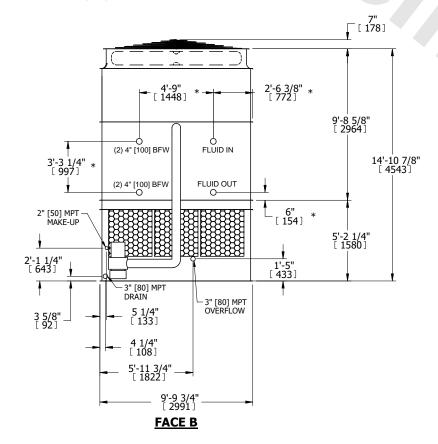
ENGLISH FT-IN METRIC [mm]

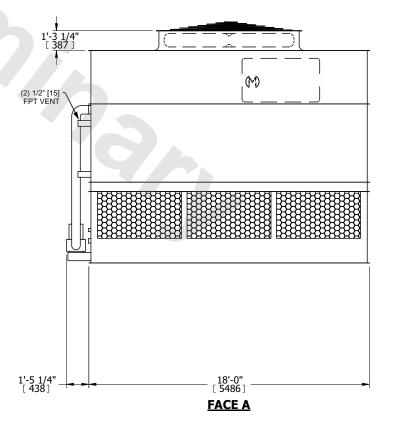
## FACE C



FACE D

**FACE A** 





SHIPPING WEIGHT 23260 lbs+ [10555] kg+ OPERATING WEIGHT

36530 lbs+ [16570] kg+

HEAVIEST SECTION WEIGHT

19610 lbs+ [8895] kg+

NO. OF SHIPPING SECTIONS

DRAWN BY: SLR