UNIT **CLOSED CIRCUIT COOLER** MODEL # NTS ATWB 3-4D3-Z

EVAPCO, INC. Evapco



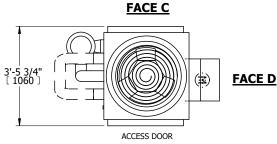
DWG. # REV. WB3030308-DRE-SF DATE 8/28/2025 SERIAL #

NOTES:

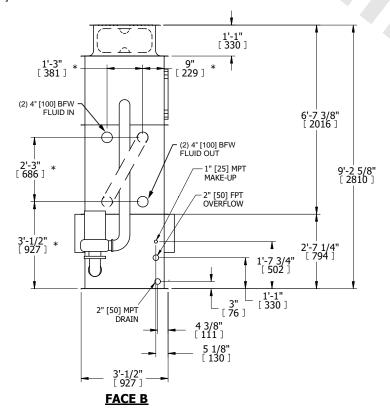
- 1. (M)- FAN MOTOR LOCATION
- 2. HÉAVIEST SECTION IS UPPER SECTION
- 3. MPT DENOTES MALE PIPE THREAD FPT DENOTES FEMALE PIPE THREAD BFW DENOTES BEVELED FOR WELDING **GVD DENOTES GROOVED** FLG DENOTES FLANGE PE DENOTES PLAIN END
- 4. +UNIT WEIGHT DOES NOT INCLUDE ACCESSORIES (SEE ACCESSORY DRAWINGS)
- 5. MAKE-UP WATER PRESSURE 20 psi MIN [137 kPa], 50 psi MAX [344 kPa]
- 6. *-APPROXIMATE DIMENSIONS DO NOT USE FOR PRE-FABRICATION OF CONNECTING
- 7. SERIES FLOW PIPING AND AUX. CROSSOVER DRAIN BY OTHERS.
- 8. 3/4" [19MM] DIA. MOUNTING HOLES. REFER TO RECOMMENDED STEEL SUPPORT DRAWING.
- 9. DIMENSIONS LISTED AS FOLLOWS: **ENGLISH FT-IN** [METRIC] MM

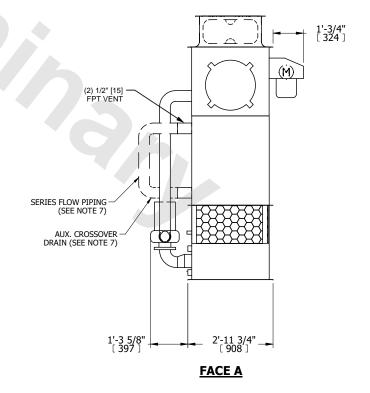
FACE B

PLAN VIEW



FACE A





SHIPPING 1460 lbs+ [665] kg+ WEIGHT

OPERATING WEIGHT

2080 lbs+ [945] kg+

HEAVIEST SECTION WEIGHT

1180 lbs+ [540] kg+

NO. OF SHIPPING SECTIONS

DRAWN BY: