UNIT CLOSED CIRCUIT COOLER		COOLER
MODEL #	ATWB 4-5E9-Z	SCALE NTS

EVAPCO, INC. evapco

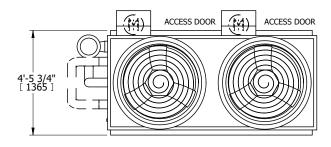
DWG. # REV. WB3040910-DRE-SF DATE 8/26/2025 SERIAL #

## NOTES:

- 1. (M)- FAN MOTOR LOCATION
- 2. HÉAVIEST SECTION IS UPPER SECTION
- 3. MPT DENOTES MALE PIPE THREAD FPT DENOTES FEMALE PIPE THREAD BFW DENOTES BEVELED FOR WELDING **GVD DENOTES GROOVED** FLG DENOTES FLANGE PE DENOTES PLAIN END
- 4. +UNIT WEIGHT DOES NOT INCLUDE ACCESSORIES (SEE ACCESSORY DRAWINGS)
- 5. MAKE-UP WATER PRESSURE 20 psi MIN [137 kPa], 50 psi MAX [344 kPa]
- 6. \*-APPROXIMATE DIMENSIONS DO NOT USE FOR PRE-FABRICATION OF CONNECTING
- 7. SERIES FLOW PIPING AND AUX. CROSSOVER DRAIN BY OTHERS.
- 8. 3/4" [19MM] DIA. MOUNTING HOLES. REFER TO RECOMMENDED STEEL SUPPORT DRAWING.
- 9. DIMENSIONS LISTED AS FOLLOWS: **ENGLISH FT-IN** [METRIC] MM

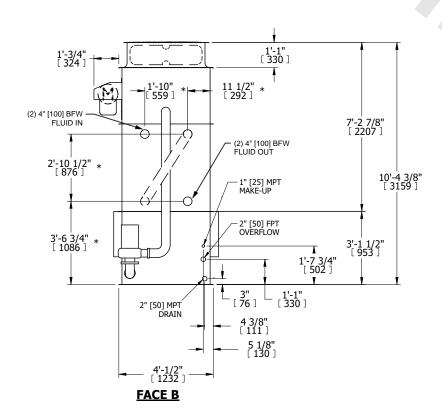
## **FACE C**

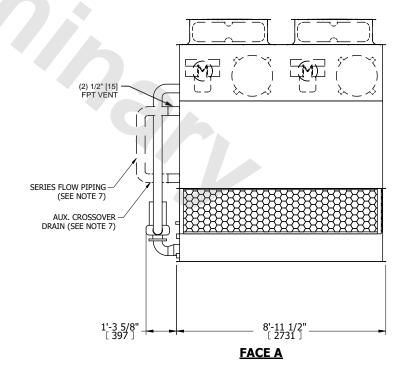
**FACE B PLAN VIEW** 



**FACE D** 

**FACE A** 





DRAWN BY: **SHIPPING** OPERATING HEAVIEST SECTION NO. OF SHIPPING SECTIONS 5190 lbs+ [2355] kg+ 7780 lbs+ [3530] kg+ 4520 lbs+ [2055] kg+ WEIGHT WEIGHT WEIGHT