UNIT	CLOSED CIRCUIT COOLER	
MODEL #	ATWB 9-3I11-Z	SCALE NTS



DWG. # REV. WB3091106-DRC-SF DATE 8/25/2025 SERIAL #

NOTES:

- 1. (M) FAN MOTOR LOCATION
- 2. HÉAVIEST SECTION IS UPPER SECTION
- 3. MPT DENOTES MALE PIPE THREAD FPT DENOTES FEMALE PIPE THREAD BFW DENOTES BEVELED FOR WELDING **GVD DENOTES GROOVED** FLG DENOTES FLANGE PE DENOTES PLAIN END
- 4. + UNIT WEIGHT DOES NOT INCLUDE ACCESSORIES (SEE SEPARATE DRAWINGS FOR ACCESSORIES)
- 5. MAKE-UP WATER PRESSURE 20 psi MIN [137 kPa], 50 psi MAX [344 kPa] 6. * - APPROXIMATE DIMENSIONS DO NOT USE
- FOR PRE-FABRICATION OF CONNECTING
- 7. SERIES FLOW PIPING AND AUX. CROSSOVER **DRAIN BY OTHERS**
- 8. 3/4" [19MM] DIA. MOUNTING HOLES. REFER TO RECOMMENDED STEEL SUPPORT DRAWING.
- 9. DIMENSIONS LISTED AS FOLLOWS:

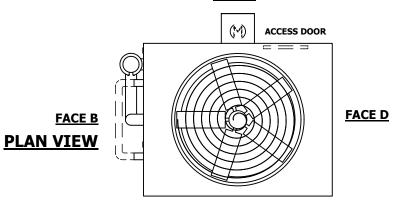
ENGLISH FT-IN METRIC [mm]

SHIPPING

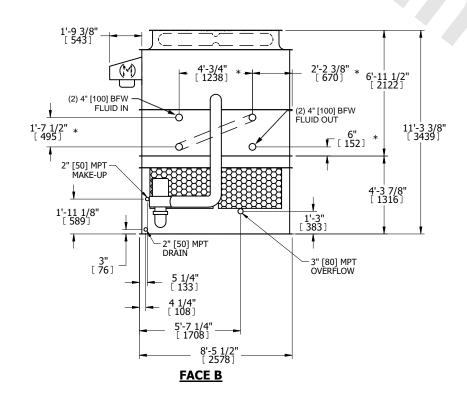
WEIGHT



FACE C



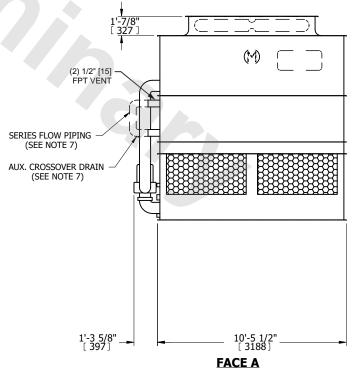
FACE A



OPERATING

WEIGHT

9250 lbs+ [4200] kg+



DRAWN BY: JLG NO. OF SHIPPING SECTIONS HEAVIEST SECTION 13930 lbs+ [6320] kg+ 7610 lbs+ [3455] kg+ WEIGHT