UNIT	CLOSED CIRCUIT COOLER	
MODEL #	ATWB 9-3K11-Z	SCALE NTS

EVAPCO, INC. Evapeo

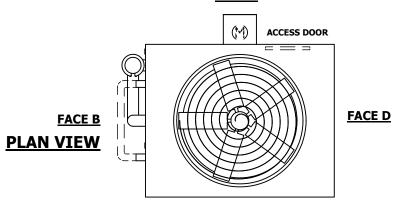
DWG. # WB3091106-DRC-SF REV. SERIAL # DATE 8/26/2025

NOTES:

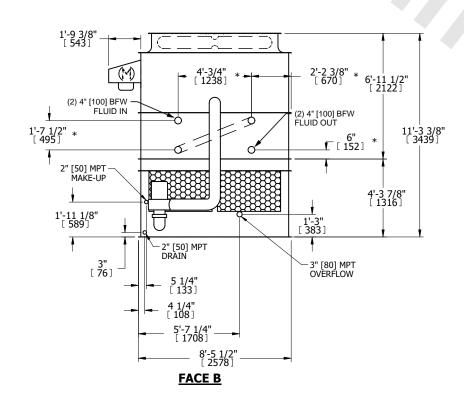
- 1. (M) FAN MOTOR LOCATION
- 2. HÉAVIEST SECTION IS UPPER SECTION
- 3. MPT DENOTES MALE PIPE THREAD FPT DENOTES FEMALE PIPE THREAD BFW DENOTES BEVELED FOR WELDING GVD DENOTES GROOVED FLG DENOTES FLANGE PE DENOTES PLAIN END
- 4. + UNIT WEIGHT DOES NOT INCLUDE ACCESSORIES (SEE SEPARATE DRAWINGS FOR ACCESSORIES)
- 5. MAKE-UP WATER PRESSURE
- 20 psi MiN [137 kPa], 50 psi MAX [344 kPa] 6. * - APPROXIMATE DIMENSIONS DO NOT USE FOR PRE-FABRICATION OF CONNECTING PIPING
- 7. SERIES FLOW PIPING AND AUX. CROSSOVER DRAIN BY OTHERS
- 8. 3/4" [19MM] DIA. MOUNTING HOLES. REFER TO RECOMMENDED STEEL SUPPORT DRAWING.
- 9. DIMENSIONS LISTED AS FOLLOWS:

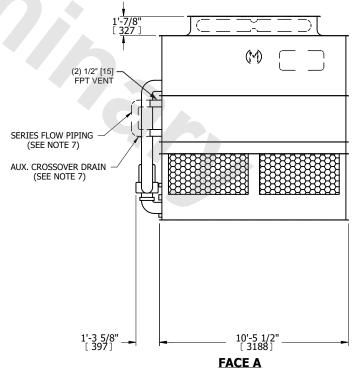
ENGLISH FT-IN METRIC [mm]





FACE A





SHIPPING WEIGHT 9430 lbs+ [4280] kg+ OPERATING WEIGHT 14110 lbs+ [6405] kg+ HEAVIEST SECTION WEIGHT 7790 lbs+ [3535] kg+ NO. OF SHIPPING SECTIONS 2 DRAWN BY: UNIT OF SHIPPING SECTIONS 3 DRAWN BY: UNIT OF SHIPPING SECTIONS