UNIT **CLOSED CIRCUIT COOLER** MODEL # NTS ATWB 9-3I12-Z

EVAPCO, INC. Evapco



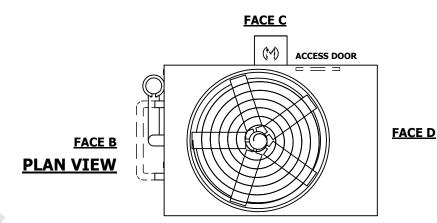
DWG. # REV. WB3091206-DRC-SF DATE 8/25/2025 SERIAL #

DRAWN BY: JLG

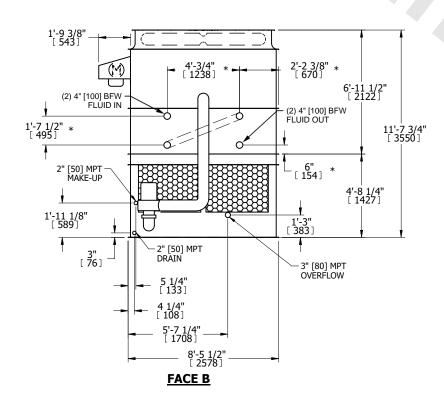
NOTES:

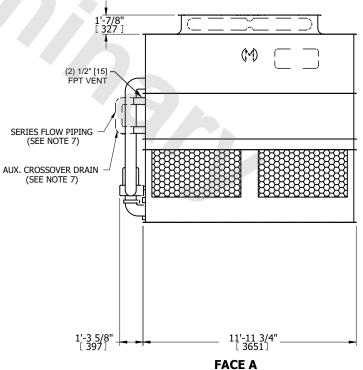
- 1. (M) FAN MOTOR LOCATION
- 2. HÉAVIEST SECTION IS UPPER SECTION
- 3. MPT DENOTES MALE PIPE THREAD FPT DENOTES FEMALE PIPE THREAD BFW DENOTES BEVELED FOR WELDING **GVD DENOTES GROOVED** FLG DENOTES FLANGE PE DENOTES PLAIN END
- 4. + UNIT WEIGHT DOES NOT INCLUDE ACCESSORIES (SEE SEPARATE DRAWINGS FOR ACCESSORIES)
- 5. MAKE-UP WATER PRESSURE 20 psi MIN [137 kPa], 50 psi MAX [344 kPa]
- 6. * APPROXIMATE DIMENSIONS DO NOT USE FOR PRE-FABRICATION OF CONNECTING
- 7. SERIES FLOW PIPING AND AUX. CROSSOVER **DRAIN BY OTHERS**
- 8. 3/4" [19MM] DIA. MOUNTING HOLES. REFER TO RECOMMENDED STEEL SUPPORT DRAWING.
- 9. DIMENSIONS LISTED AS FOLLOWS:

ENGLISH FT-IN METRIC [mm]



FACE A





NO. OF SHIPPING SECTIONS **SHIPPING** OPERATING HEAVIEST SECTION 9940 lbs+ [4510] kg+ 15380 lbs+ [6980] kg+ 8140 lbs+ [3695] kg+ WEIGHT WEIGHT WEIGHT