UNIT CLOSED CIRCUIT COOLER

MODEL # ATWB 9-3L12-Z SCALE NTS

EVAPCO, INC. EVAPCO

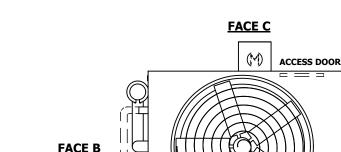
oco °

DWG. # WB3091206-DRC-SF REV.
SERIAL # DATE 8/26/2025

NOTES:

- 1. (M) FAN MOTOR LOCATION
- 2. HÉAVIEST SECTION IS UPPER SECTION
- 3. MPT DENOTES MALE PIPE THREAD FPT DENOTES FEMALE PIPE THREAD BFW DENOTES BEVELED FOR WELDING GVD DENOTES GROOVED FLG DENOTES FLANGE PE DENOTES PLAIN END
- 4. + UNIT WEIGHT DOES NOT INCLUDE ACCESSORIES (SEE SEPARATE DRAWINGS FOR ACCESSORIES)
- 5. MAKE-UP WATER PRESSURE 20 psi MIN [137 kPa], 50 psi MAX [344 kPa]
- 6. * APPROXIMATE DIMENSIONS DO NOT USE FOR PRE-FABRICATION OF CONNECTING PIPING
- 7. SERIES FLOW PIPING AND AUX. CROSSOVER DRAIN BY OTHERS
- 8. 3/4" [19MM] DIA. MOUNTING HOLES. REFER TO RECOMMENDED STEEL SUPPORT DRAWING.
- 9. DIMENSIONS LISTED AS FOLLOWS:

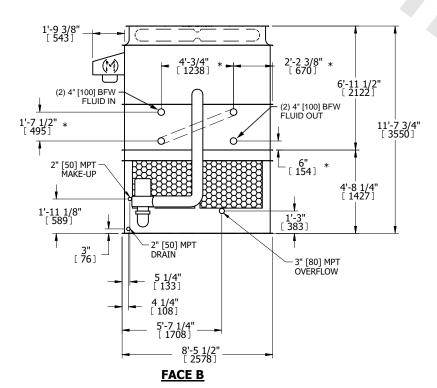
ENGLISH FT-IN METRIC [mm]

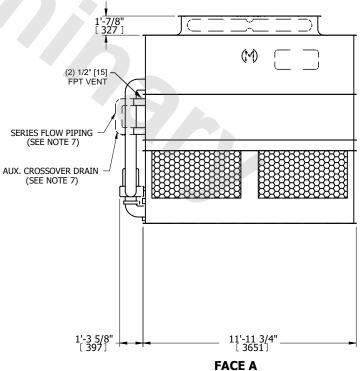


FACE D

PLAN VIEW

FACE A





OPERATING WEIGHT

15600 lbs+ [7080] kg+

HEAVIEST SECTION WEIGHT

8360 lbs+ [3795] kg+

NO. OF SHIPPING SECTIONS

DRAWN BY: JLG