JNIT	CLOSED CIRCUIT COOLER	
MODEL #	ATWB 17-3K12-Z	SCALE NTS

EVAPCO, INC. Evapeo

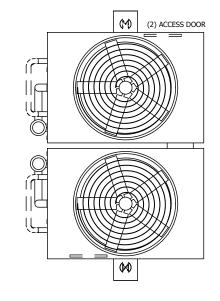
DWG. # WB3171206-DRD-SF REV. SERIAL # DATE 7/18/2025

FACE D

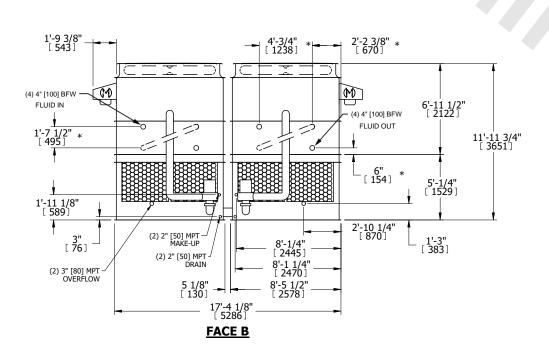
NOTES:

- 1. (M)- FAN MOTOR LOCATION
- 2. HÉAVIEST SECTION IS UPPER SECTION
- 3. MPT DENOTES MALE PIPE THREAD FPT DENOTES FEMALE PIPE THREAD BFW DENOTES BEVELED FOR WELDING GVD DENOTES GROOVED FLG DENOTES FLANGE PE DENOTES PLAIN END
- 4. +UNIT WEIGHT DOES NOT INCLUDE ACCESSORIES (SEE ACCESSORY DRAWINGS)
- 5. MAKE-UP WATÈR PRESSURE 20 psi MIN [137 kPa], 50 psi MAX [344 kPa] 6. *-APPROXIMATE DIMENSIONS DO NOT USE
- 6. *-APPROXIMATE DÍMENSIONS DO NOT ÚSE FOR PRE-FABRICATION OF CONNECTING PIPING
- SERIES FLOW PIPING AND AUX. CROSSOVER DRAIN BY OTHERS.
- 8. 3/4" [19mm] DIA. MOUNTING HOLES. REFER TO RECOMMENDED STEEL SUPPORT DRAWING.
- 9. DIMENSIONS LISTED AS FOLLOWS: ENGLISH FT-IN METRIC [mm]

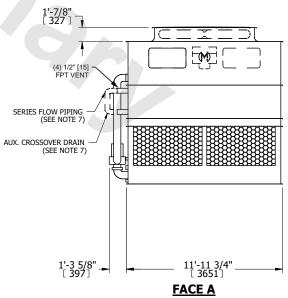
FACE C



FACE B
PLAN VIEW



FACE A



SHIPPING WEIGHT

20260 lbs+ [9190] kg+

OPERATING WEIGHT

31140 lbs+ [14125] kg+

HEAVIEST SECTION WEIGHT

8330 lbs+ [3780] kg+

NO. OF SHIPPING SECTIONS

DRAWN BY: JLG