UNIT	CLOSED CIRCUIT COOLER	
MODEL #	ATWB 24-7M24-Z	SCALE NTS

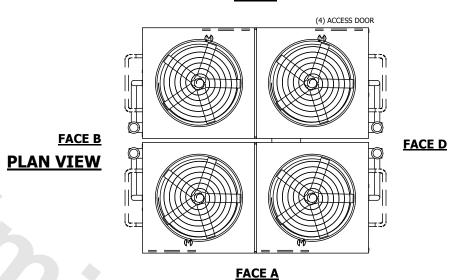
EVAPCO, INC. Evapeo

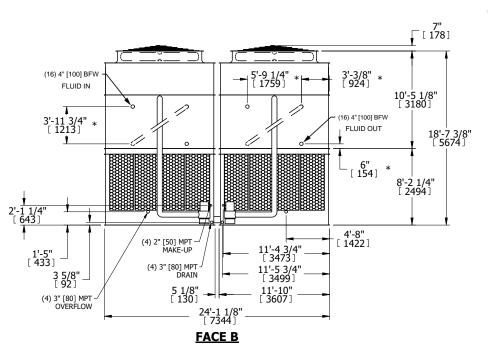
DWG. # WB3242414-DRD-SF REV. SERIAL # DATE 8/30/2025

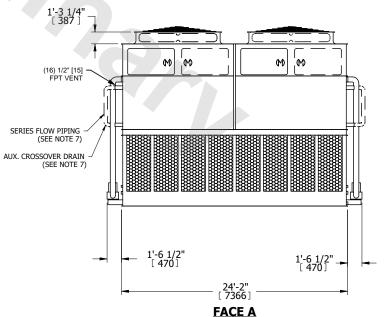
NOTES:

- 1. (M)- FAN MOTOR LOCATION
- 2. HÉAVIEST SECTION IS UPPER SECTION
- 3. MPT DENOTES MALE PIPE THREAD FPT DENOTES FEMALE PIPE THREAD BFW DENOTES BEVELED FOR WELDING GVD DENOTES GROOVED FLG DENOTES FLANGE PE DENOTES PLAIN END
- 4. +UNIT WEIGHT DOES NOT INCLUDE ACCESSORIES (SEE ACCESSORY DRAWINGS)
- 5. MAKE-UP WATÈR PRESSURE 20 psi MIN [137 kPa], 50 psi MAX [344 kPa] 6. *-APPROXIMATE DIMENSIONS DO NOT USE
- 6. *-APPROXIMATE DIMENSIONS DO NOT USE FOR PRE-FABRICATION OF CONNECTING PIPING
- SERIES FLOW PIPING AND AUX. CROSSOVER DRAIN BY OTHERS.
- 8. 3/4" [19MM] DIA. MOUNTING HOLES. REFER TO RECOMMENDED STEEL SUPPORT DRAWING.
- 9. DIMENSIONS LISTED AS FOLLOWS: ENGLISH FT-IN METRIC [MM]

FACE C







SHIPPING 95780 lbs+ [43450] kg+ WEIGHT

OPERATING WEIGHT

143320 lbs+ [65010] kg+

HEAVIEST SECTION WEIGHT

21150 lbs+ [9595] kg+

NO. OF SHIPPING SECTIONS

DRAWN BY: JLG