UNIT CLOSED CIRCUIT COOLER

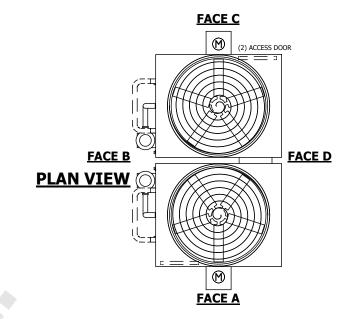
MODEL # ATWB 14-4J9-Z SCALE NTS

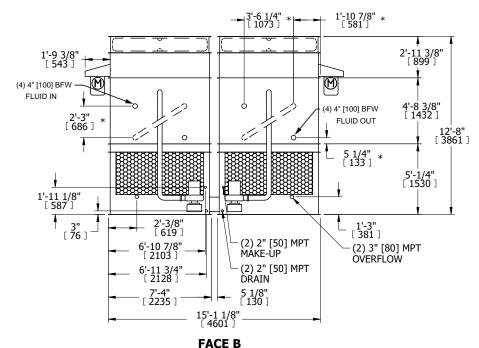
EVAPCO, INC. Evapeo

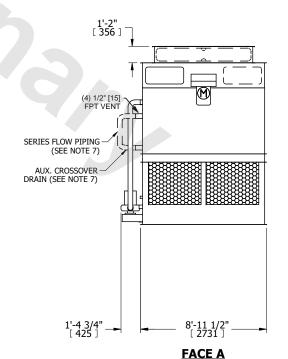
DWG. # CW4C140908-DRA-SF REV. SERIAL # DATE 9/17/2025

## NOTES:

- 1. (M)- FAN MOTOR LOCATION
- 2. HÉAVIEST SECTION IS FAN/CASING SECTION
- 3. MPT DENOTES MALE PIPE THREAD FPT DENOTES FEMALE PIPE THREAD BFW DENOTES BEVELED FOR WELDING GVD DENOTES GROOVED FLG DENOTES FLANGE PE DENOTES PLAIN END
- 4. +UNIT WEIGHT DOES NOT INCLUDE ACCESSORIES (SEE ACCESSORY DRAWINGS)
- 5. MAKE-UP WATER PRESSURE 20 psi MIN [137 kPa], 50 psi MAX [344 kPa]
- 6. \*-APPROXIMATE DÍMENSIONS DO NOT ÚSE FOR PRE-FABRICATION OF CONNECTING PIPING
- 7. SERIES FLOW PIPING AND AUX. CROSSOVER DRAIN BY OTHERS.
- 8. 3/4" [19MM] DIA. MOUNTING HOLES. REFER TO RECOMMENDED STEEL SUPPORT DRAWING.
- 9. DIMENSIONS LISTED AS FOLLOWS: ENGLISH FT-IN METRIC [mm]







SHIPPING 17440 lbs+ [7915] kg+

WEIGHT

OPERATING WEIGHT

23220 lbs+ [10535] kg+

HEAVIEST SECTION WEIGHT

7130 lbs+ [3235] kg+

NO. OF SHIPPING SECTIONS

DRAWN BY:

BY: TAM