UNIT **CLOSED CIRCUIT COOLER** MODEL # NTS ATWB 14-4H18-Z NOTES:

EVAPCO, INC. Evapeo

CW4C141808-DRA-SF

SERIAL #

DWG. #

DATE 9/17/2025

REV.

1. (M)- FAN MOTOR LOCATION

2. HÉAVIEST SECTION IS FAN/CASING SECTION

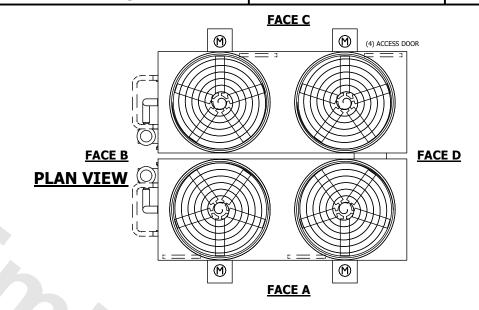
3. MPT DENOTES MALE PIPE THREAD FPT DENOTES FEMALE PIPE THREAD BFW DENOTES BEVELED FOR WELDING **GVD DENOTES GROOVED** FLG DENOTES FLANGE PE DENOTES PLAIN END

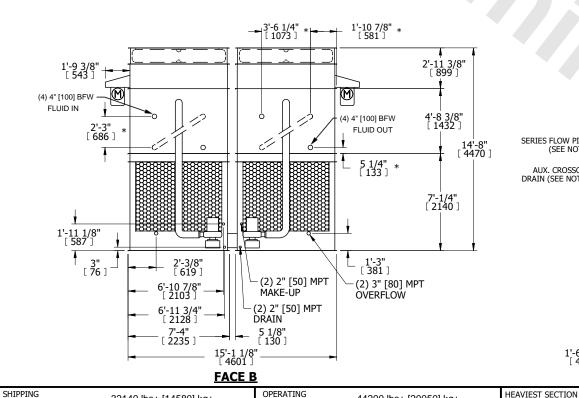
- 4. +UNIT WEIGHT DOES NOT INCLUDE ACCESSORIES (SEE ACCESSORY DRAWINGS)
- 5. MAKE-UP WATER PRESSURE
- 20 psi MIN [137 kPa], 50 psi MAX [344 kPa] 6. *-APPROXIMATE DIMENSIONS DO NOT USE FOR PRE-FABRICATION OF CONNECTING
- 7. SERIES FLOW PIPING AND AUX. CROSSOVER DRAIN BY OTHERS.
- 8. 3/4" [19MM] DIA. MOUNTING HOLES. REFER TO RECOMMENDED STEEL SUPPORT DRAWING.

32140 lbs+ [14580] kg+

WEIGHT

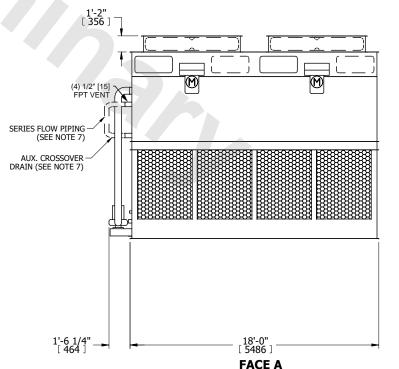
9. DIMENSIONS LISTED AS FOLLOWS: **ENGLISH FT-IN** METRIC [mm]





WEIGHT

44200 lbs+ [20050] kg+



13050 lbs+ [5920] kg+

WEIGHT

NO. OF SHIPPING SECTIONS

DRAWN BY:

TAM