UNIT **CLOSED CIRCUIT COOLER** MODEL # NTS ATWB 14-4I18-Z NOTES: 1. (M)- FAN MOTOR LOCATION

EVAPCO, INC. Evapeo

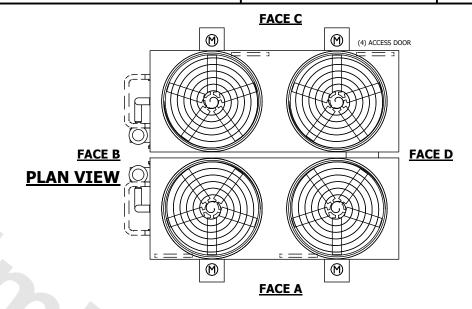
DWG. # REV. CW4C141808-DRA-SF DATE 9/17/2025 SERIAL #

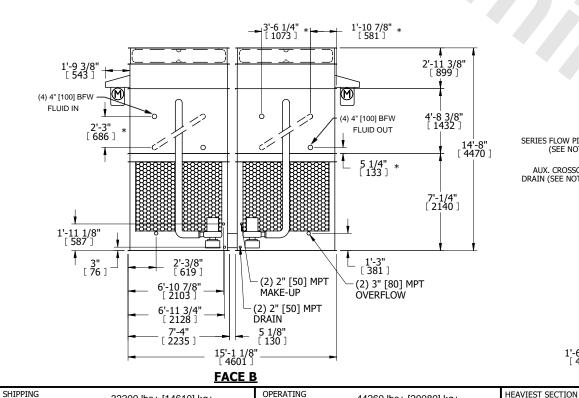
- 2. HÉAVIEST SECTION IS FAN/CASING SECTION
- 3. MPT DENOTES MALE PIPE THREAD FPT DENOTES FEMALE PIPE THREAD BFW DENOTES BEVELED FOR WELDING **GVD DENOTES GROOVED** FLG DENOTES FLANGE PE DENOTES PLAIN END
- 4. +UNIT WEIGHT DOES NOT INCLUDE ACCESSORIES (SEE ACCESSORY DRAWINGS)
- 5. MAKE-UP WATER PRESSURE 20 psi MIN [137 kPa], 50 psi MAX [344 kPa]
- 6. *-APPROXIMATE DIMENSIONS DO NOT USE FOR PRE-FABRICATION OF CONNECTING
- 7. SERIES FLOW PIPING AND AUX. CROSSOVER DRAIN BY OTHERS.
- 8. 3/4" [19MM] DIA. MOUNTING HOLES. REFER TO RECOMMENDED STEEL SUPPORT DRAWING.

32200 lbs+ [14610] kg+

WEIGHT

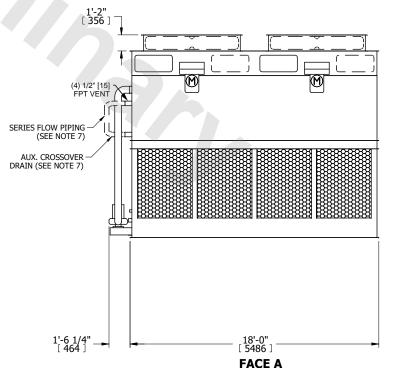
9. DIMENSIONS LISTED AS FOLLOWS: **ENGLISH FT-IN** METRIC [mm]





WEIGHT

44260 lbs+ [20080] kg+



13080 lbs+ [5935] kg+

WEIGHT

NO. OF SHIPPING SECTIONS

DRAWN BY:

TAM