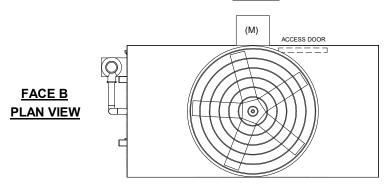
UNIT	CLOSED CIRCUIT COOLER		
MODEL#	ATWB 7-7L14-Z	SCALE NTS	

EVAPCO, INC. Evapeo

DWG.#	CW4C071414-DRA-ST	REV	-
SERIAL #		DATE:	9/24/2025

NOTES

- 1. (M)- FAN MOTOR LOCATION
- 2. HEAVIEST SECTION IS FAN/CASING SECTION
- 3. MPT DENOTES MALE PIPE THREAD
 FPT DENOTES FEMALE PIPE THREAD
 BFW DENOTES BEVELED FOR WELDING
 GVD DENOTES GROOVED
 FLG DENOTES FLANGE
 PE DENOTES PLAIN END
- 4. +UNIT WEIGHT DOES NOT INCLUDE ACCESSORIES (SEE ACCESSORY DRAWINGS)
- 5. MAKE-UP WATER PRESSURE 20 psi MIN [137 kPa], 50 psi MAX [344 kPa]
- 6. *-APPROXIMATE DIMENSIONS DO NOT USE FOR PRE-FABRICATION OF CONNECTING PIPING
- 7. 3/4" [19mm] DIA. MOUNTING HOLES. REFER TO RECOMMENDED STEEL SUPPORT DRAWING.
- 8. DIMENSIONS LISTED AS FOLLOWS: ENGLISH FT-IN METRIC [mm]



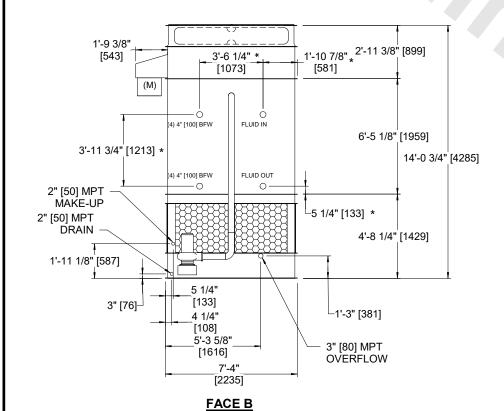
FACE D

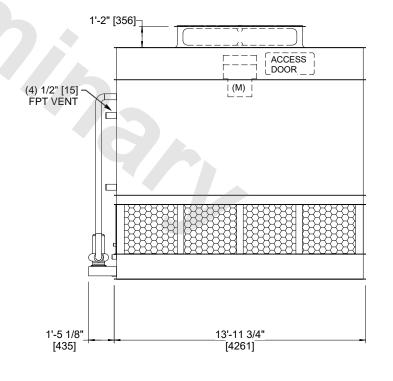
DRAWN BY:

JLG

FACE A

FACE C





FACE A

 SHIPPING WEIGHT
 15610 lbs+ [7085] kg+
 OPERATING WEIGHT
 21910 lbs+ [9940] kg+
 HEAVIEST SECTION WEIGHT
 13420 lbs+ [6090] kg+
 NO. OF SHIPPING SECTIONS WEIGHT