UNIT	CLOSED CIRCUIT COOLER	
MODEL #	LSWE 5-7J12-Z	SCALE NTS

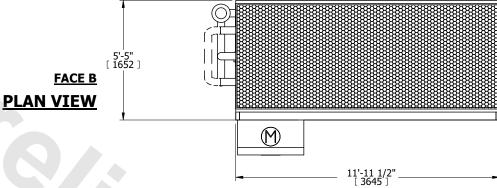
EVAPCO, INC. Evapeo

DWG. # WLE051214-DRD-SF REV. SERIAL # DATE 7/11/2025

NOTES:

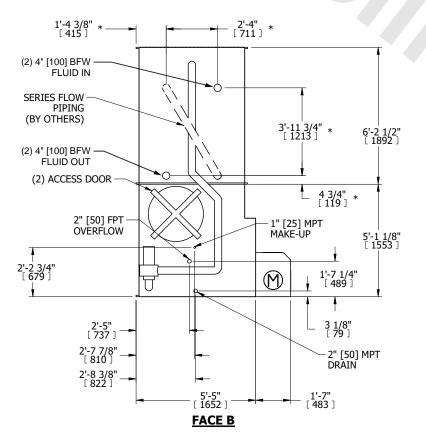
- 1. (M)- FAN MOTOR LOCATION
- 2. MPT DENOTES MALE PIPE THREAD FPT DENOTES FEMALE PIPE THREAD BFW DENOTES BEVELED FOR WELDING GVD DENOTES GROOVED
 - FLG DENOTES GROOVED
- PE DENOTES PLAIN END
 3. +UNIT WEIGHT DOES NOT INCLUDE
 ACCESSORIES (SEE ACCESSORY DRAWINGS)
- 4. 3/4" [19mm] DIA. MOUNTING HOLES. REFER TO RECOMMENDED STEEL SUPPORT DRAWING
- 5. DIMENSIONS LISTED AS FOLLOWS: ENGLISH FT IN [METRIC] [mm]
- 6. * APPROXIMATE DIMENSIONS DO NOT USE FOR PRE-FABRICATION OF CONNECTING PIPING
- 7. HEAVIEST SECTION IS COIL SECTION
- 8. MAKE-UP WATER PRESSURE
- 20 psi [137 kPa] MIN, 50 psi [344 kPa] MAX
- 9. SERIES FLOW PIPING AND AUX. CROSSOVER DRAIN ARE BY OTHERS

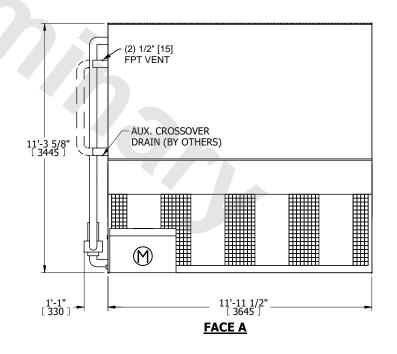
FACE C



FACE D

FACE A





SHIPPING WEIGHT 10720 lbs+ [4865] kg+

OPERATING WEIGHT

15520 lbs+ [7040] kg+

HEAVIEST SECTION WEIGHT

8030 lbs+ [3645] kg+

NO. OF SHIPPING SECTIONS

DRAWN BY: