UNIT	CLOSED CIRCUIT COOLER	
MODEL #	I SWF 8P-3K12-7	SCALE NTS

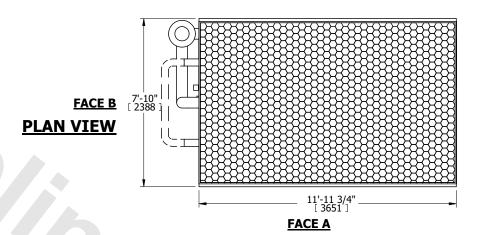


DWG. # WLEP81206-DRD-SF REV. SERIAL # DATE 7/10/2025

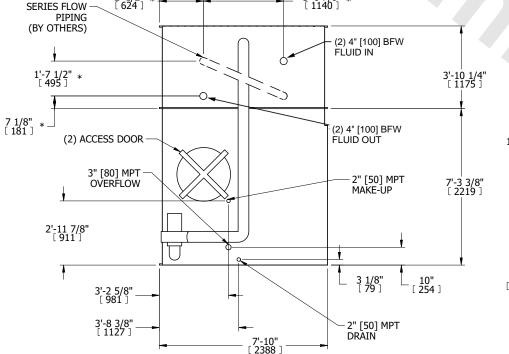
## NOTES:

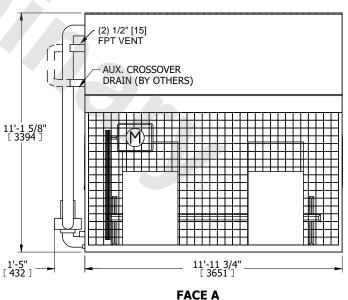
- 1. (M)- FAN MOTOR LOCATION
- 2. MPT DENOTES MALE PIPE THREAD
  FPT DENOTES FEMALE PIPE THREAD
  BFW DENOTES BEVELED FOR WELDING
  GVD DENOTES GROOVED
  FLG DENOTES FLANGE
  PE DENOTES PLAIN END
- 3. +UNIT WEIGHT DOES NOT INCLUDE ACCESSORIES (SEE ACCESSORY DRAWINGS)
- 4. 3/4" [19mm] DIA. MOUNTING HOLES. REFER TÓ RECOMMENDED STEEL SUPPORT DRAWING
- 5. DIMENSIONS LISTED AS FOLLOWS: ENGLISH FT IN [METRIC] [mm]
- 6. \* APPROXIMATE DIMENSIONS DO NOT USE FOR PRE-FABRICATION OF CONNECTING PIPING
- 7. HEAVIEST SECTION IS COIL SECTION
- 8. MAKE-UP WATER PRESSURE
- 20 psi [137 kPa] MIN, 50 psi [344 kPa] MAX
- 9. SERIES FLOW PIPING AND AUX. CROSSOVER DRAIN ARE BY OTHERS

## **FACE C**



**FACE D** 





SHIPPING WEIGHT 9660 lbs+ [4385] kg+ OPERATING WEIGHT

**FACE B** 

14700 lbs+ [6670] kg+

HEAVIEST SECTION WEIGHT 5870 lbs+ [2665] kg+

NO. OF SHIPPING SECTIONS

DRAWN BY: