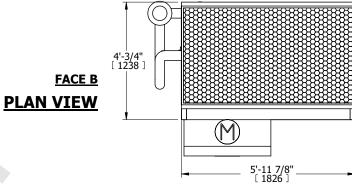
UNIT	CLOSED CIRCUIT COOLER	
MODEL #	LSWE 4-5H6	SCALE NTS
	I MOTOR LOCATION ST SECTION IS COIL SEC	TION



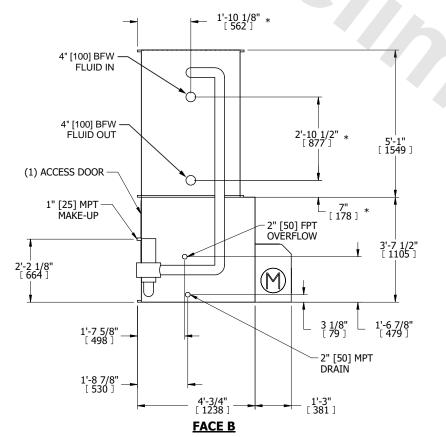
DWG. # WLE040610-DRD-ST REV. SERIAL # DATE 7/14/2025

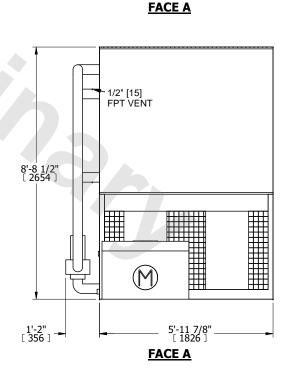
- 3. MPT DENOTES MALE PIPE THREAD
 FPT DENOTES FEMALE PIPE THREAD
 BFW DENOTES BEVELED FOR WELDING
 GVD DENOTES GROOVED
 FLG DENOTES FLANGE
 PE DENOTES PLAIN END
- 4. +UNIT WEIGHT DOES NOT INCLUDE ACCESSORIES (SEE ACCESSORY DRAWINGS)
- 5. 3/4" [19mm] DIA. MOUNTING HOLES. REFER TO RECOMMENDED STEEL SUPPORT DRAWING
- 6. DIMENSIONS LISTED AS FOLLOWS: ENGLISH FT IN [METRIC] [mm]
- 7. * APPROXIMATE DIMENSIONS DO NOT USE FOR PRE-FABRICATION OF CONNECTING PIPING
- 8. MAKE-UP WATER PRESSURE 20 psi [137 kPa] MIN, 50 psi [344 kPa] MAX
- 9. MAKE-UP CONNECTION LOCATED 7-5/8" [194] FROM CONNECTION END OF UNIT

FACE C



FACE D





OPERATING WEIGHT

4760 lbs+ [2160] kg+

HEAVIEST SECTION WEIGHT

2300 lbs+ [1045] kg+

NO. OF SHIPPING SECTIONS

DRAWN BY: