UNIT **CLOSED CIRCUIT COOLER** MODEL # eco-LSWE 8P-3L12 NTS

EVAPCO, INC. Evapeo



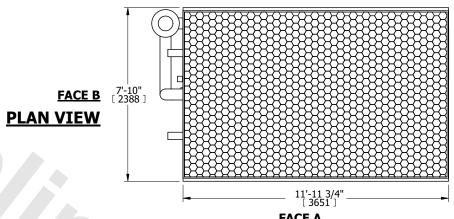
DWG. # REV. WLEP81206-DRD-ST DATE 8/24/2025 SERIAL #

FACE D

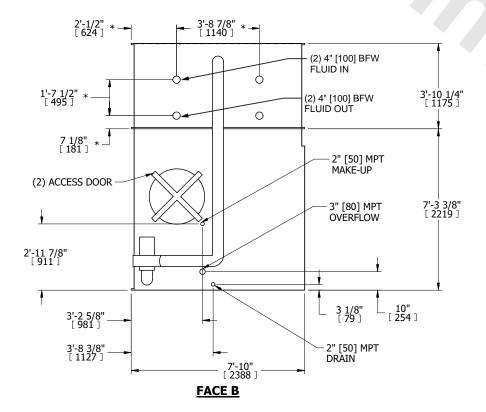
NOTES:

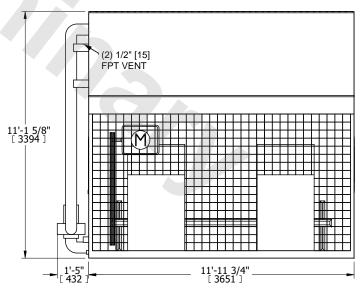
- 1. (M)- FAN MOTOR LOCATION
- 2. HÉAVIEST SECTION IS COIL SECTION 3. MPT DENOTES MALE PIPE THREAD
- FPT DENOTES FEMALE PIPE THREAD BFW DENOTES BEVELED FOR WELDING
- **GVD DENOTES GROOVED** FLG DENOTES FLANGE
- PE DENOTES PLAIN END
- 4. +UNIT WEIGHT DOES NOT INCLUDE ACCESSORIES (SEE ACCESSORY DRAWINGS)
- 5. 3/4" [19mm] DIA. MOUNTING HOLES. REFER TÓ RECOMMENDED STEEL SUPPORT DRAWING
- 6. DIMENSIONS LISTED AS FOLLOWS: ENGLISH FT IN [METRIC] [mm]
- 7. * APPROXIMATE DIMENSIONS DO NOT USE FOR PRE-FABRICATION OF CONNECTING PIPING
- 8. MAKE-UP WATER PRESSURE 20 psi [137 kPa] MIN, 50 psi [344 kPa] MAX

FACE C



FACE A





FACE A

SHIPPING 11430 lbs+ [5185] kg+ WEIGHT

OPERATING WEIGHT

16470 lbs+ [7475] kg+

HEAVIEST SECTION WEIGHT

7610 lbs+ [3455] kg+

NO. OF SHIPPING SECTIONS

DRAWN BY: