UNIT	CLOSED CIRCUIT COOLER	
MODEL #	eco-LSWE 10-3M12	SCALE NTS

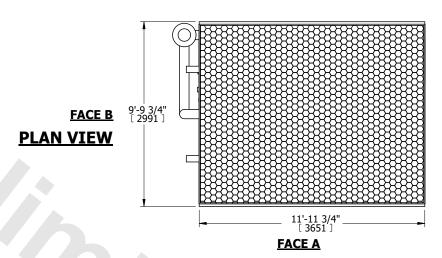
EVAPCO, INC. EVAPCO

DWG. # WLETM1206-DRD-ST REV. SERIAL # DATE 8/16/2025

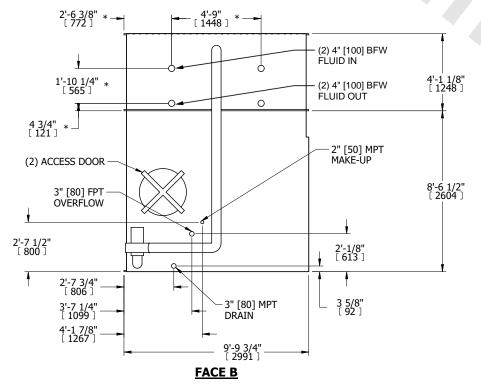
NOTES:

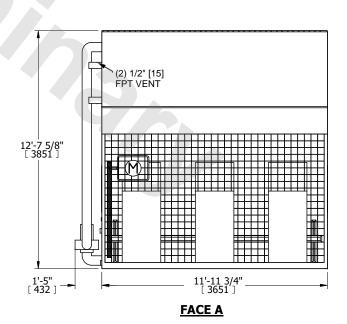
- 1. (M)- FAN MOTOR LOCATION
- 2. HÉAVIEST SECTION IS COIL SECTION
- 3. MPT DENOTES MALE PIPE THREAD FPT DENOTES FEMALE PIPE THREAD BFW DENOTES BEVELED FOR WELDING GVD DENOTES GROOVED FLG DENOTES FLANGE PE DENOTES PLAIN END
- 4. +UNIT WEIGHT DOES NOT INCLUDE
- ACCESSORIES (SEE ACCESSORY DRAWINGS)
 5. 3/4" [19mm] DIA. MOUNTING HOLES. REFER TO
 RECOMMENDED STEEL SUPPORT DRAWING
- 6. DIMENSIONS LISTED AS FOLLOWS: ENGLISH FT IN [METRIC] [mm]
- 7. * APPROXIMATE DIMENSIONS DO NOT USE FOR PRE-FABRICATION OF CONNECTING PIPING
- 8. MAKE-UP WATER PRESSURE 20 psi [137 kPa] MIN, 50 psi [344 kPa] MAX

FACE C



FACE D





OPERATING WEIGHT

21440 lbs+ [9730] kg+

HEAVIEST SECTION WEIGHT

10080 lbs+ [4575] kg+

NO. OF SHIPPING SECTIONS

DRAWN BY: