UNIT **CLOSED CIRCUIT COOLER** MODEL # NTS eco-LSWE 10-6N18

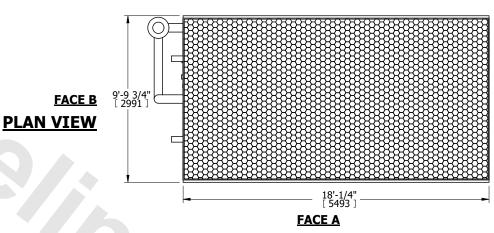
EVAPCO, INC. Evapeo

DWG. # REV. WLETM1812-DRD-ST DATE 8/29/2025 SERIAL #

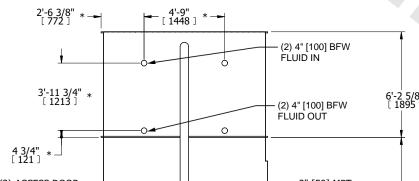
## NOTES:

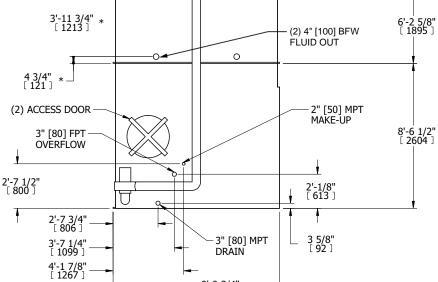
- 1. (M)- FAN MOTOR LOCATION
- 2. HÉAVIEST SECTION IS COIL SECTION 3. MPT DENOTES MALE PIPE THREAD
- FPT DENOTES FEMALE PIPE THREAD BFW DENOTES BEVELED FOR WELDING
- **GVD DENOTES GROOVED** FLG DENOTES FLANGE
- PE DENOTES PLAIN END
- 4. +UNIT WEIGHT DOES NOT INCLUDE ACCESSORIES (SEE ACCESSORY DRAWINGS)
- 5. 3/4" [19mm] DIA. MOUNTING HOLES. REFER TÓ RECOMMENDED STEEL SUPPORT DRAWING
- 6. DIMENSIONS LISTED AS FOLLOWS: ENGLISH FT IN [METRIC] [mm]
- 7. \* APPROXIMATE DIMENSIONS DO NOT USE FOR PRE-FABRICATION OF CONNECTING PIPING
- 8. MAKE-UP WATER PRESSURE 20 psi [137 kPa] MIN, 50 psi [344 kPa] MAX

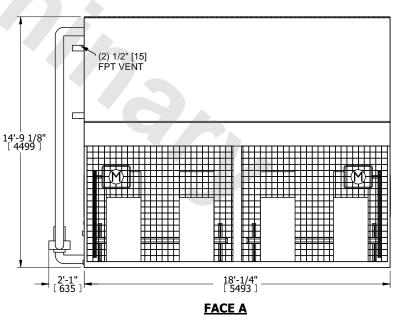
## **FACE C**



FACE D







**SHIPPING** 33980 lbs+ [15415] kg+ WEIGHT

OPERATING WEIGHT

**FACE B** 

46710 lbs+ [21190] kg+

HEAVIEST SECTION WEIGHT

26370 lbs+ [11965] kg+

NO. OF SHIPPING SECTIONS

DRAWN BY: