JNIT	CLOSED CIRCUIT COOLER	
10DEL #	eco-LSWE 10-3L36	SCALE NTS



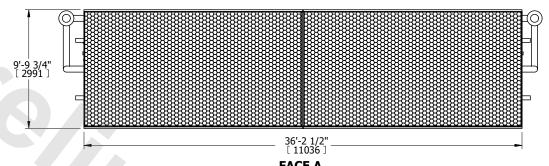
DWG. # REV. WLETM3606-DRD-ST DATE 8/17/2025 SERIAL #

FACE D

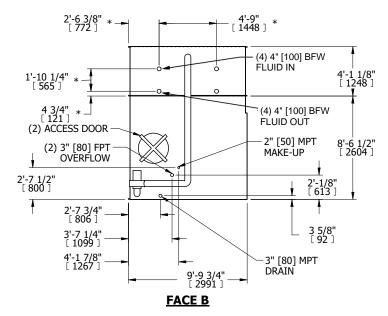
NOTES:

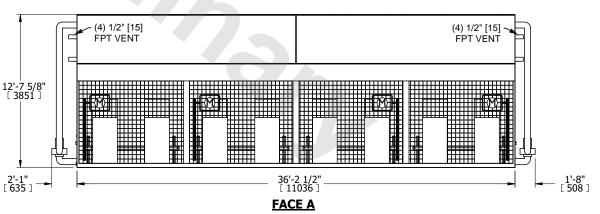
- 1. (M)- FAN MOTOR LOCATION
- 2. HÉAVIEST SECTION IS COIL SECTION
- 3. MPT DENOTES MALE PIPE THREAD FPT DENOTES FEMALE PIPE THREAD BFW DENOTES BEVELED FOR WELDING **GVD DENOTES GROOVED** FLG DENOTES FLANGE PE DENOTES PLAIN END
- 4. +UNIT WEIGHT DOES NOT INCLUDE ACCESSORIES (SEE ACCESSORY DRAWINGS)
- 5. 3/4" [19mm] DIA. MOUNTING HOLES. REFER TO RECOMMENDED STEEL SUPPORT DRAWING
- 6. DIMENSIONS LISTED AS FOLLOWS: ENGLISH FT IN [METRIC] [mm]
- 7. * APPROXIMATE DIMENSIONS DO NOT USE FOR PRE-FABRICATION OF CONNECTING PIPING **PLAN VIEW** 8. MAKE-UP WATER PRESSURE
- 20 psi [137 kPa] MIN, 50 psi [344 kPa] MAX

FACE C



FACE A





SHIPPING OPERATING HEAVIEST SECTION NO. OF SHIPPING SECTIONS 14820 lbs+ [6725] kg+ 43960 lbs+ [19940] kg+ 63470 lbs+ [28790] kg+ WEIGHT WEIGHT WEIGHT

FACE B

DRAWN BY: