UNIT **CLOSED CIRCUIT COOLER** MODEL # NTS eco-LSWE 10-3O12-Z

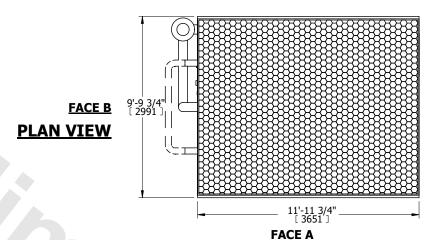
EVAPCO, INC. Evapco

DWG. # REV. WLETM1206-DRD-SF DATE 8/17/2025 SERIAL #

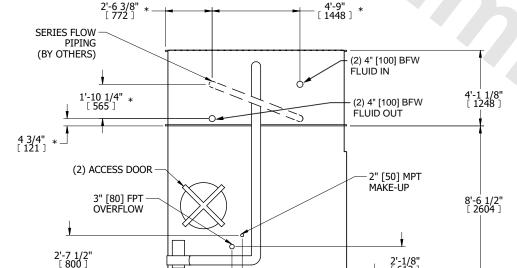
NOTES:

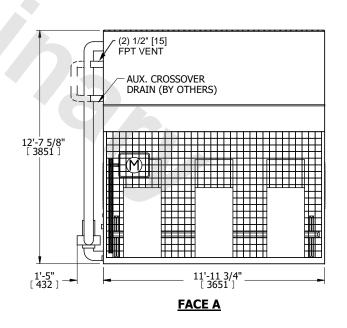
- 1. (M)- FAN MOTOR LOCATION
- 2. MPT DENOTES MALE PIPE THREAD FPT DENOTES FEMALE PIPE THREAD BFW DENOTES BEVELED FOR WELDING **GVD DENOTES GROOVED**
 - FLG DENOTES FLANGE PE DENOTES PLAIN END
- 3. +UNIT WEIGHT DOES NOT INCLUDE ACCESSORIES (SEE ACCESSORY DRAWINGS)
- 4. 3/4" [19mm] DIA. MOUNTING HOLES. REFER TO RECOMMENDED STEEL SUPPORT DRAWING
- 5. DIMENSIONS LISTED AS FOLLOWS: ENGLISH FT IN [METRIC1 [mm]
- 6. * APPROXIMATE DIMENSIONS DO NOT USE FOR PRE-FABRICATION OF CONNECTING PIPING
- 7. HEAVIEST SECTION IS COIL SECTION
- 8. MAKE-UP WATER PRESSURE
- 20 psi [137 kPa] MIN, 50 psi [344 kPa] MAX 9. SERIES FLOW PIPING AND AUX. CROSSOVER
- DRAIN ARE BY OTHERS

FACE C



FACE D





SHIPPING WEIGHT

15140 lbs+ [6870] kg+

2'-7 3/4' [806]

3'-7 1/4 [1099

4'-1 7/8' [1267]

OPERATING WEIGHT

FACE B

3" [80] MPT

DRAIN

21610 lbs+ [9805] kg+

2'-1/8" [613]

3 5/8"

HEAVIEST SECTION WEIGHT

10080 lbs+ [4575] kg+

NO. OF SHIPPING SECTIONS

DRAWN BY: