UNIT **CLOSED CIRCUIT COOLER** MODEL # NTS eco-ATWB 4-3G12

EVAPCO, INC. Evapeo



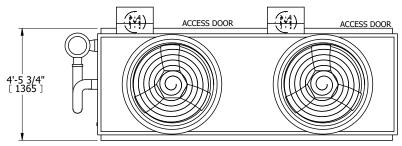
DWG. # REV. WB3041206-DRE-ST DATE 6/8/2025 SERIAL #

NOTES:

- 1. (M)- FAN MOTOR LOCATION
- 2. HÉAVIEST SECTION IS UPPER SECTION
- 3. MPT DENOTES MALE PIPE THREAD FPT DENOTES FEMALE PIPE THREAD BFW DENOTES BEVELED FOR WELDING **GVD DENOTES GROOVED** FLG DENOTES FLANGE PE DENOTES PLAIN END
- 4. +UNIT WEIGHT DOES NOT INCLUDE ACCESSORIES (SEE ACCESSORY DRAWINGS)
- 5. MAKE-UP WATER PRESSURE 20 psi MIN [137 kPa], 50 psi MAX [344 kPa]
- 6. *-APPROXIMATE DIMENSIONS DO NOT USE FOR PRE-FABRICATION OF CONNECTING
- 7. 3/4" [19mm] DIA. MOUNTING HOLES. REFER TO RECOMMENDED STEEL SUPPORT DRAWING.
- 8. DIMENSIONS LISTED AS FOLLOWS: **ENGLISH FT-IN**

METRIC [mm]

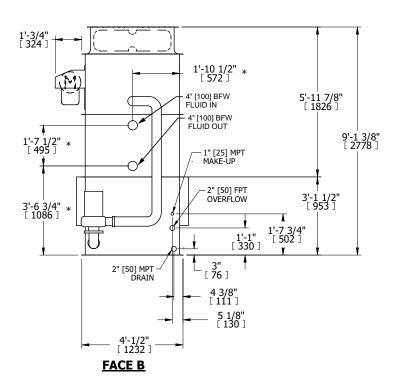
FACE B PLAN VIEW

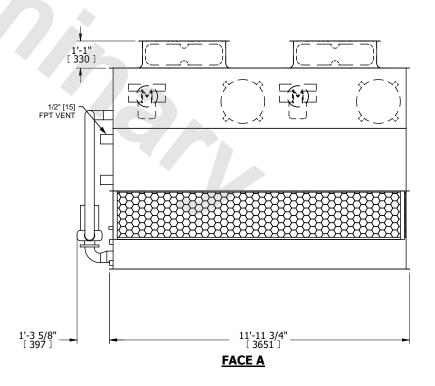


FACE D

FACE A

FACE C





SHIPPING 5840 lbs+ [2650] kg+ WEIGHT

OPERATING WEIGHT

8740 lbs+ [3965] kg+

HEAVIEST SECTION WEIGHT

5020 lbs+ [2280] kg+

NO. OF SHIPPING SECTIONS

DRAWN BY: