UNIT **CLOSED CIRCUIT COOLER** MODEL # NTS eco-ATWB 4-4G12

EVAPCO, INC. Evapeo



DWG. # REV. WB3041208-DRE-ST DATE 9/10/2025 SERIAL #

**FACE D** 

## NOTES:

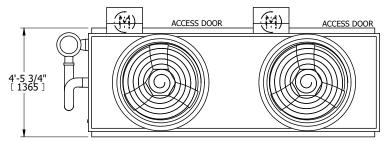
- 1. (M)- FAN MOTOR LOCATION
- 2. HÉAVIEST SECTION IS UPPER SECTION
- 3. MPT DENOTES MALE PIPE THREAD FPT DENOTES FEMALE PIPE THREAD BFW DENOTES BEVELED FOR WELDING **GVD DENOTES GROOVED** FLG DENOTES FLANGE PE DENOTES PLAIN END
- 4. +UNIT WEIGHT DOES NOT INCLUDE ACCESSORIES (SEE ACCESSORY DRAWINGS)
- 5. MAKE-UP WATER PRESSURE 20 psi MIN [137 kPa], 50 psi MAX [344 kPa]
- 6. \*-APPROXIMATE DIMENSIONS DO NOT USE FOR PRE-FABRICATION OF CONNECTING
- 7. 3/4" [19mm] DIA. MOUNTING HOLES. REFER TO RECOMMENDED STEEL SUPPORT DRAWING.
- 8. DIMENSIONS LISTED AS FOLLOWS:

**ENGLISH FT-IN** 

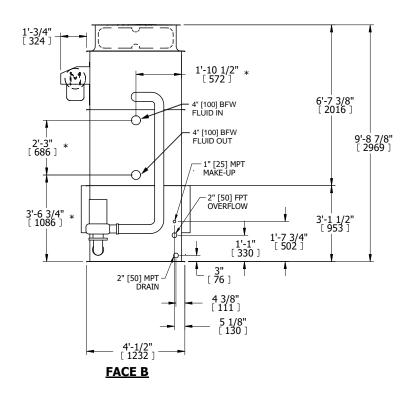
## **FACE C**

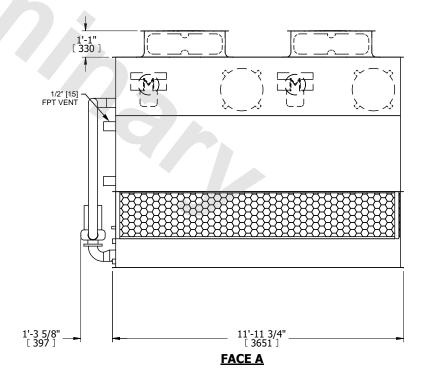
**FACE A** 

**PLAN VIEW** 



METRIC [mm]





**SHIPPING** 6860 lbs+ [3115] kg+ WEIGHT

OPERATING WEIGHT

10020 lbs+ [4545] kg+

HEAVIEST SECTION WEIGHT

6040 lbs+ [2740] kg+

NO. OF SHIPPING SECTIONS

DRAWN BY: