UNIT CLOSED CIRCUIT COOLER

MODEL # eco-ATWB 20-6118 SCALE NTS

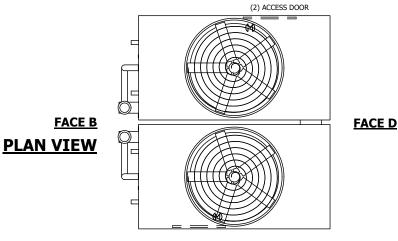
EVAPCO, INC. Evapeo

DWG. # WB36M1812-DRC-ST REV. SERIAL # DATE 9/17/2025

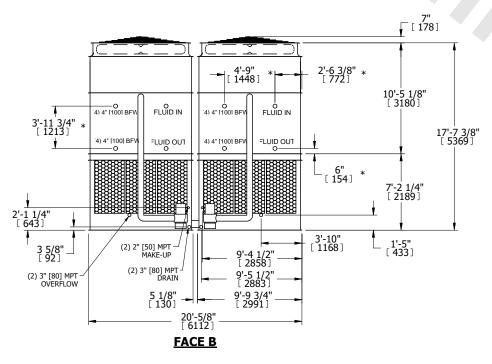
NOTES:

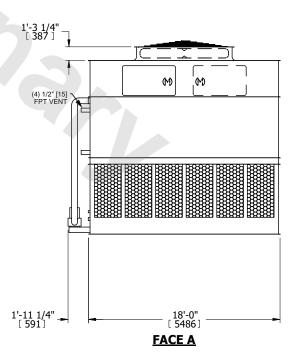
- 1. (M)- FAN MOTOR LOCATION
- 2. HEAVIEST SECTION IS UPPER SECTION
- 3. MPT DENOTES MALE PIPE THREAD
 FPT DENOTES FEMALE PIPE THREAD
 BFW DENOTES BEVELED FOR WELDING
 GVD DENOTES GROOVED
 FLG DENOTES FLANGE
 PE DENOTES PLAIN END
- 4. +UNIT WEIGHT DOES NOT INCLUDE ACCESSORIES (SEE ACCESSORY DRAWINGS)
- 5. MAKE-UP WATER PRESSURE 20 psi MIN [137 kPa], 50 psi MAX [344 kPa]
- 6. *-APPROXIMATE DIMENSIONS DO NOT USE FOR PRE-FABRICATION OF CONNECTING PIPING
- 7. 3/4" [19mm] DIA. MOUNTING HOLES. REFER TO RECOMMENDED STEEL SUPPORT DRAWING.
- 8. DIMENSIONS LISTED AS FOLLOWS: ENGLISH FT-IN METRIC [mm]

FACE C



FACE A





SHIPPING WEIGHT 65040 lbs+ [29505] kg+ OPERATING WEIGHT 93540 lbs+ [42430] kg+ HEAVIEST SECTION WEIGHT 28850 lbs+ [13090] kg+ NO. OF SHIPPING SECTIONS 4 DRAWN BY: SLR