UNIT **CLOSED CIRCUIT COOLER** MODEL # NTS eco-ATWB 24-5O20-Z

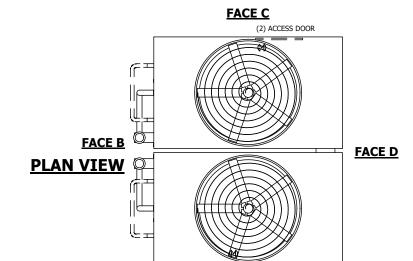
EVAPCO, INC. Evapea



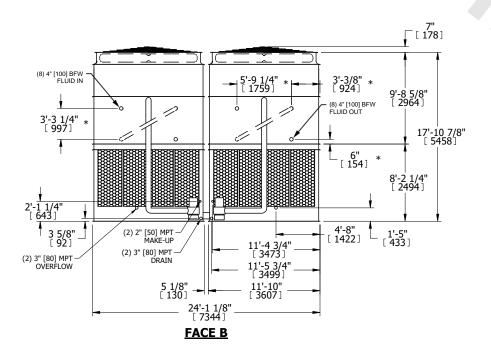
DWG. # REV. WB3242010-DRC-SF DATE 9/13/2025 SERIAL #

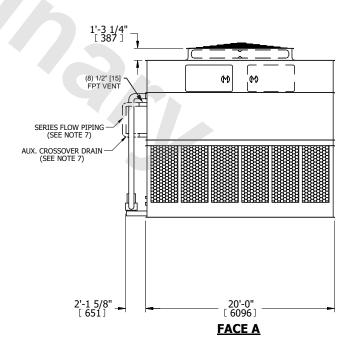
NOTES:

- 1. (M)- FAN MOTOR LOCATION
- 2. HÉAVIEST SECTION IS UPPER SECTION
- 3. MPT DENOTES MALE PIPE THREAD FPT DENOTES FEMALE PIPE THREAD BFW DENOTES BEVELED FOR WELDING **GVD DENOTES GROOVED** FLG DENOTES FLANGE PE DENOTES PLAIN END
- 4. +UNIT WEIGHT DOES NOT INCLUDE ACCESSORIES (SEE ACCESSORY DRAWINGS)
- 5. MAKE-UP WATER PRESSURE 20 psi MIN [137 kPa], 50 psi MAX [344 kPa] 6. *-APPROXIMATE DIMENSIONS DO NOT USE
- FOR PRE-FABRICATION OF CONNECTING
- 7. SERIES FLOW PIPING AND AUX. CROSSOVER DRAIN BY OTHERS.
- 8. 3/4" [19mm] DIA. MOUNTING HOLES. REFER TO RECOMMENDED STEEL SUPPORT DRAWING.
- 9. DIMENSIONS LISTED AS FOLLOWS: **ENGLISH FT-IN** METRIC [mm]



FACE A





DRAWN BY: JLG **SHIPPING** OPERATING HEAVIEST SECTION NO. OF SHIPPING SECTIONS 74900 lbs+ [33975] kg+ 109320 lbs+ [49590] kg+ 32940 lbs+ [14945] kg+ WEIGHT WEIGHT WEIGHT