UNIT CLOSED CIRCUIT COOLER

MODEL # eco-ATWB 24-6M24-Z SCALE NTS

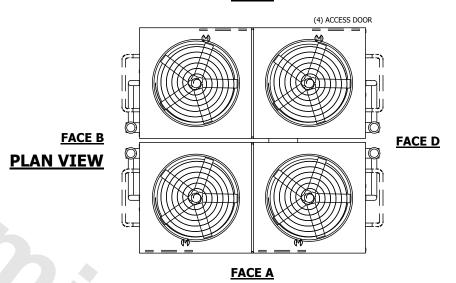


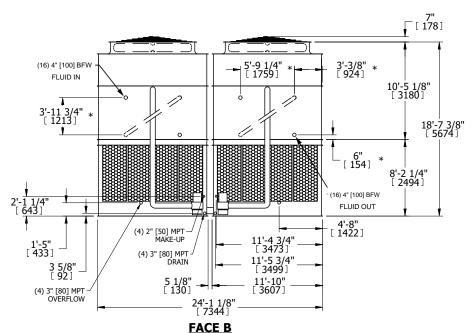
DWG. # WB3242412-DRD-SF REV. SERIAL # DATE 9/12/2025

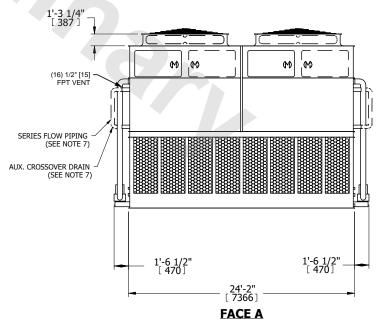
NOTES:

- 1. (M)- FAN MOTOR LOCATION
- 2. HEAVIEST SECTION IS UPPER SECTION
- 3. MPT DENOTES MALE PIPE THREAD FPT DENOTES FEMALE PIPE THREAD BFW DENOTES BEVELED FOR WELDING GVD DENOTES GROOVED FLG DENOTES FLANGE PE DENOTES PLAIN END
- 4. +UNIT WEIGHT DOES NOT INCLUDE ACCESSORIES (SEE ACCESSORY DRAWINGS)
- 5. MAKE-UP WATÈR PRESSURE 20 psi MIN [137 kPa], 50 psi MAX [344 kPa] 6. *-APPROXIMATE DIMENSIONS DO NOT USE
- 6. *-APPROXIMATE DIMENSIONS DO NOT USE FOR PRE-FABRICATION OF CONNECTING PIPING
- SERIES FLOW PIPING AND AUX. CROSSOVER DRAIN BY OTHERS.
- 8. 3/4" [19MM] DIA. MOUNTING HOLES. REFER TO RECOMMENDED STEEL SUPPORT DRAWING.
- 9. DIMENSIONS LISTED AS FOLLOWS: ENGLISH FT-IN METRIC [MM]

FACE C







SHIPPING 106420 lbs+ [48275] kg+ WEIGHT

OPERATING WEIGHT

150680 lbs+ [68350] kg+

HEAVIEST SECTION WEIGHT

23810 lbs+ [10805] kg+

NO. OF SHIPPING SECTIONS

DRAWN BY: JLG