UNIT	COOLING TOWER	
MODEL #	LPT-529	SCALE NTS

EVAPCO, INC. EVapco



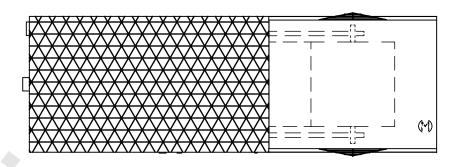
DWG. # REV. TV05091P-DRE-ST DATE 9/5/2025 SERIAL #

## NOTES:

- 1. (M)- FAN MOTOR LOCATION
- 2. MPT DENOTES MALE PIPE THREAD FPT DENOTES FEMALE PIPE THREAD BFW DENOTES BEVELED FOR WELDING **GVD DENOTES GROOVED** FLG DENOTES FLANGE
- 3. + UNIT WEIGHT DOES NOT INCLUDE ACCESSORIES (SEE SEPARATE DRAWINGS FOR ACCESSORIES)
- 4. 3/4" DIA. MOUNTING HOLES. REFER TO RECOMMENDED STEEL SUPPORT DRAWING
- 5. MAKE-UP WATER PRESSURE-20 psi MIN, 50 psi MAX
- 6. DIMENSIONS LISTED AS FOLLOWS: ENGLISH FT-IN [METRIC] [mm]

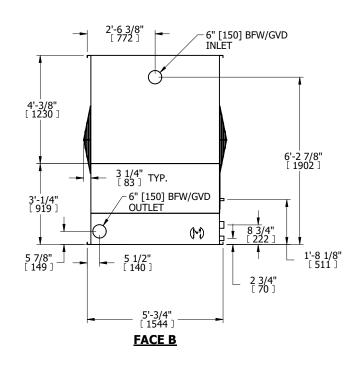
## **FACE C**

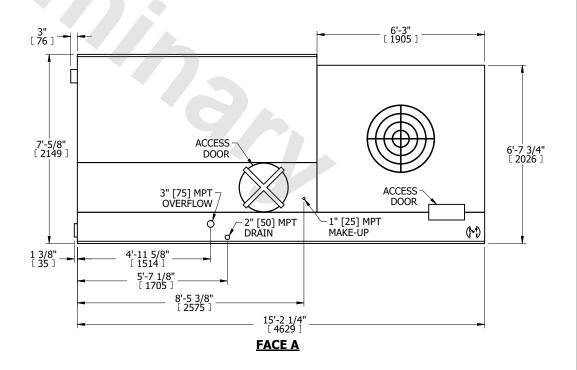
**FACE B PLAN VIEW** 



FACE D

**FACE A** 





SHIPPING 2930 lbs+ [1330] kg+ WEIGHT

OPERATING WEIGHT

5530 lbs+ [2510] kg+

HEAVIEST SECTION WEIGHT

2930 lbs+ [1330] kg+

NO. OF SHIPPING SECTIONS

DRAWN BY: JLG