UNIT	COOLING TOWER	
MODEL #	LPT-559L	SCALE NTS

EVAPCO, INC. EVapco



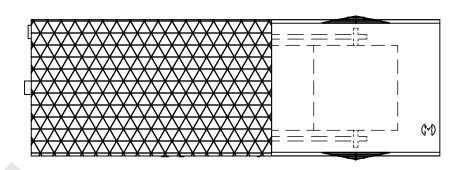
DWG. # REV. TV05093F-DRE-ST DATE 9/9/2025 SERIAL #

NOTES:

- 1. (M)- FAN MOTOR LOCATION
- 2. MPT DENOTES MALE PIPE THREAD FPT DENOTES FEMALE PIPE THREAD BFW DENOTES BEVELED FOR WELDING **GVD DENOTES GROOVED** FLG DENOTES FLANGE
- 3. + UNIT WEIGHT DOES NOT INCLUDE ACCESSORIES (SEE SEPARATE DRAWINGS FOR ACCESSORIES)
- 4. 3/4" DIA. MOUNTING HOLES. REFER TO RECOMMENDED STEEL SUPPORT DRAWING
- 5. MAKE-UP WATER PRESSURE-20 psi MIN, 50 psi MAX
- 6. DIMENSIONS LISTED AS FOLLOWS: ENGLISH FT-IN [METRIC] [MM]

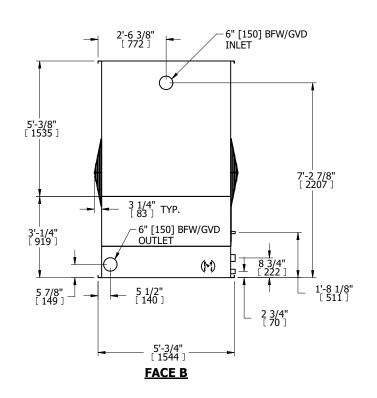
FACE C

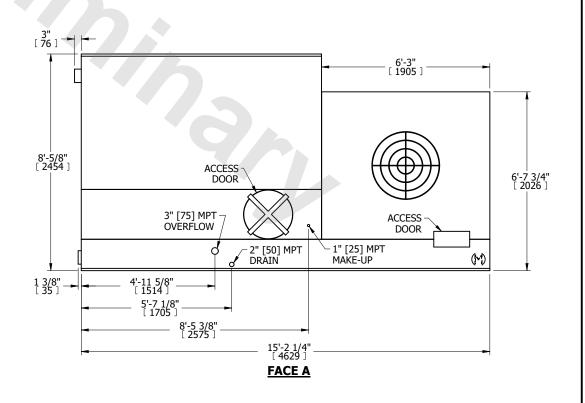
FACE B PLAN VIEW



FACE D

FACE A





SHIPPING WEIGHT

3170 lbs+ [1440] kg+

OPERATING WEIGHT

5770 lbs+ [2620] kg+

HEAVIEST SECTION WEIGHT

3170 lbs+ [1440] kg+

NO. OF SHIPPING SECTIONS

DRAWN BY: JLG