UNIT	CONDENSE	₹
MODEL #	LSC-480E	SCALE NTS

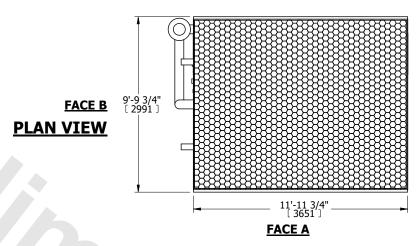


DWG. # WLETM1210-DRD-ST REV. SERIAL # DATE 8/21/2025

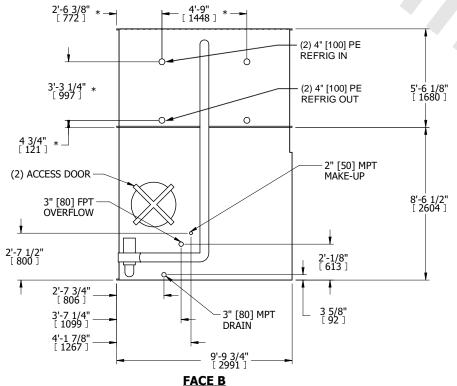
## NOTES:

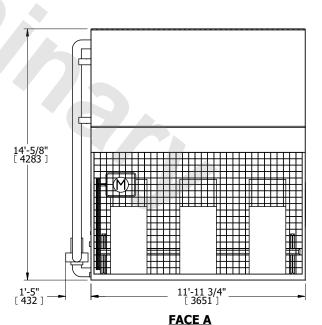
- 1. (M)- FAN MOTOR LOCATION
- 2. HÉAVIEST SECTION IS COIL SECTION
- 3. MPT DENOTES MALE PIPE THREAD FPT DENOTES FEMALE PIPE THREAD BFW DENOTES BEVELED FOR WELDING GVD DENOTES GROOVED FLG DENOTES FLANGE
- PE DENOTES PLANGE
- 4. +UNIT WEIGHT DOES NOT INCLUDE ACCESSORIES (SEE ACCESSORY DRAWINGS)
- 5. 3/4" [19mm] DIA. MOUNTING HOLES. REFER TO RECOMMENDED STEEL SUPPORT DRAWING
- 6. DIMENSIONS LISTED AS FOLLOWS: ENGLISH FT IN [METRIC] [mm]
- 7. \* APPROXIMATE DIMENSIONS DO NOT USE FOR PRE-FABRICATION OF CONNECTING PIPING
- 8. MAKE-UP WATER PRESSURE 20 psi [137 kPa] MIN, 50 psi [344 kPa] MAX

## FACE C



**FACE D** 





SHIPPING WEIGHT 16660 lbs+ [7560] kg+ OPERATING WEIGHT

21790 lbs+ [9885] kg+

HEAVIEST SECTION WEIGHT

11610 lbs+ [5270] kg+

NO. OF SHIPPING SECTIONS

DRAWN BY: