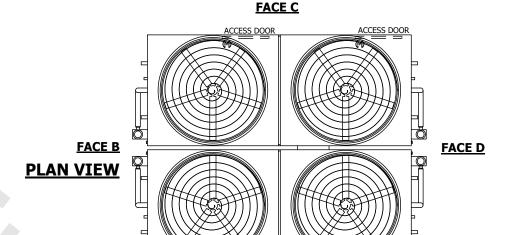
UNIT	CONDENSER	
MODEL #	eco-ATC-1657A	SCALE NTS

EVAPCO, INC. Evapeo

DWG. # EG242804-DRC-ST REV. SERIAL # DATE 7/10/2025

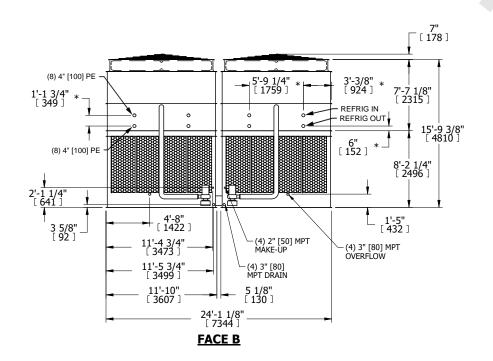
## NOTES:

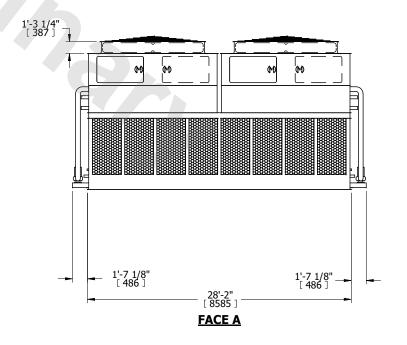
- 1. (M)- FAN MOTOR LOCATION
- 2. HEAVIEST SECTION IS UPPER SECTION
- 3. MPT DENOTES MALE PIPE THREAD FPT DENOTES FEMALE PIPE THREAD BFW DENOTES BEVELED FOR WELDING GVD DENOTES GROOVED FLG DENOTES FLANGE
- FLG DENOTES FLANGE PE DENOTES PLAIN END
- 4. +UNIT WEIGHT DOES NOT INCLUDE ACCESSORIES (SEE ACCESSORY DRAWINGS)
- 5. MAKE-UP WATER PRESSURE 20 psi MIN [137 kPa], 50 psi MAX [344 kPa]
- 6. \*-APPROXIMATE DIMENSIONS DO NOT USE FOR PRE-FABRICATION OF CONNECTING PIPING
- 7. 3/4" [19mm] DIA. MOUNTING HOLES. REFER TO RECOMMENDED STEEL SUPPORT DRAWING.
- 8. DIMENSIONS LISTED AS FOLLOWS: ENGLISH FT-IN METRIC [mm]





ACCESS DOOR





- OPI

OPERATING 93380 lbs+ [42360] kg+

HEAVIEST SECTION WEIGHT 12630 lbs+ [5730] kg+

ACCESS DOOR

NO. OF SHIPPING SECTIONS

DRAWN BY: