UNIT	CONDENSER	
MODEL #	eco-ATC-2247A	SCALE NTS

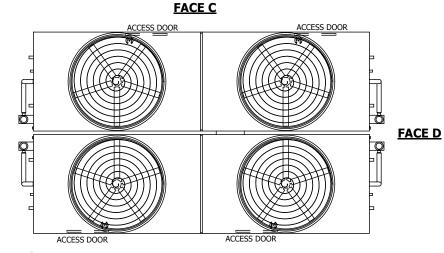
EVAPCO, INC. Evapco

DWG. # EG244004-DRD-ST REV. 
SERIAL # DATE 7/15/2025

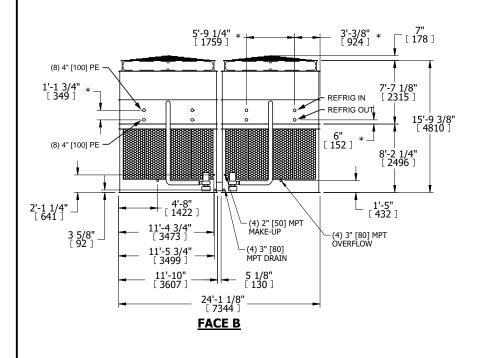
## NOTES:

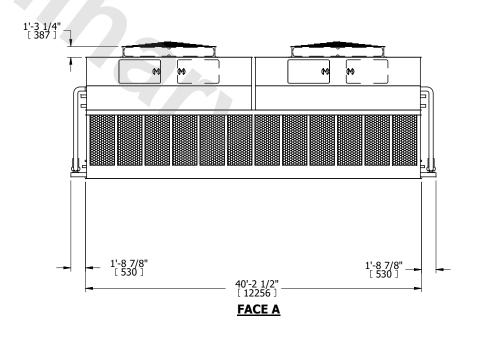
- 1. (M)- FAN MOTOR LOCATION
- 2. HEAVIEST SECTION IS UPPER SECTION
- 3. MPT DENOTES MALE PIPE THREAD FPT DENOTES FEMALE PIPE THREAD BFW DENOTES BEVELED FOR WELDING GVD DENOTES GROOVED FLG DENOTES FLANGE PE DENOTES PLAIN END
- 4. +UNIT WEIGHT DOES NOT INCLUDE ACCESSORIES (SEE ACCESSORY DRAWINGS)
- 5. MAKE-UP WATER PRESSURE 20 psi MIN [137 kPa], 50 psi MAX [344 kPa]
- 6. \*-APPROXIMATE DIMENSIONS DO NOT USE FOR PRE-FABRICATION OF CONNECTING PIPING
- 7. 3/4" [19mm] DIA. MOUNTING HOLES. REFER TO RECOMMENDED STEEL SUPPORT DRAWING.
- 8. DIMENSIONS LISTED AS FOLLOWS: ENGLISH FT-IN METRIC [mm]





## FACE A





SHIPPING WEIGHT

87020 lbs+ [39475] kg+

OPERATING WEIGHT

130680 lbs+ [59280] kg+

HEAVIEST SECTION WEIGHT

17220 lbs+ [7815] kg+

NO. OF SHIPPING SECTIONS

DRAWN BY: